

Contents

1. Tutorials .....	2
2. User:PraktiED .....	6
3. User:Ptechnik .....	6
4. Video-Tutorials .....	6

# Tutorials

[Browse history interactively](#)

[VisualWikitext](#)

Revision as of 13:07, 20 December 2021 ([view source](#))

[Redaktion](#) ([talk](#) | [contribs](#))

([→Tutorials](#))

[Tags](#): [Blanking](#) [2017 source edit](#)

[← Older edit](#)

Line 1:

Revision as of 15:00, 11 January 2022 ([view source](#))

[Redaktion](#) ([talk](#) | [contribs](#))

No edit summary

[Tag](#): [2017 source edit](#)

[Newer edit →](#)

Line 1:

=Tutorials=

{{Hinweisbox|boxtype=note|Note text=All videos open directly in [https://www.youtube.com/user/BlueSpiceVideo YouTube]</span>.</div>

==Basics==

<div class="flexwrapper">

<div class="shadow">[[File:3\_1-Menus and navigation-thumb.png|alt=Menus and navigation|border|center|300x300px|Menus and navigation|link=https://youtu.be/WyGqu6HOlrk]]<span class="time">5:04</span></div>

<div class="shadow">[[File:3\_1-Personalization-EN-thumb.png|alt=Personalization|border|center|300x300px|Personalization|link=https://youtu.be/7GI7gBJ0w0Y]]<span class="time">6:54</span></div>

<div class="shadow">[[File:3\_1-Search-EN-thumb.png|alt=Using the search|border|center|300x300px|Using the search|link=https://youtu.be/bLRae7-8keM]]<span class="time">8:15</span></div>

<div class="shadow">[[File:thumb-3.1-creating a page.png|alt=Creating a page|border|center|300x300px|Creating a page|link=https://youtu.be/n1dR\_fH0WGw]]<span class="time">3:49</span></div>

<div class="shadow">[[File:3\_1-Elements of a wiki page - thumb.png|alt=A wiki page: Its elements and tools|border|center|300x300px|A wiki page: Its elements and tools|link=https://youtu.be/y\_a28oamSil]]<span class="time">5:50</span></div>

<div class="shadow">[[File:3\_1-Adding images and PDFs-EN-thumb.png|alt=Adding images and PDFs|border|center|300x300px|Adding images and PDFs|link=https://youtu.be/CSgv8us\_DQg]]<span class="time">5:07</span></div>

<div class="shadow">[[File:3\_1-Formatting text.png|alt=Formatting text|border|center|300x300px|Formatting text|link=https://youtu.be/wsb7gvK6OMw]]<span class="time">7:25</span></div>

<div>[[File:3\_1-Working with tables-thumb.png|alt=Working with tables|border|center|300x300px|Formatting text|link=https://youtu.be/DSpGUzwq0b0]]<span class="time">8:00</span></div>

```
<div class="shadow">[[File:Namespace-thumb.  
png|alt=Formatting  
text|border|center|300x300px|Namespaces|link=https://youtu  
u.be/CITmttQcsjg]]<span class="time">4:33</span></div>
```

```
<div class="shadow">[[File:3 1-Renaming and moving a  
page.png|alt=Renaming and moving a  
page|border|center|300x300px|Renaming and moving a  
page|link=https://youtu.be/Ccjun2UdGhc]]<span class="time">3:06</span></div>
```

```
<div class="shadow">[[File:3 1-Deleting a page.  
png|alt=Deleting a page|border|center|300x300px|Deleting  
a page|link=https://youtu.be/NHBpsi5LIPg]]<span class="time">3:51</span></div>
```

```
<div>[[File:thumb-plain.png|300x300px]]</div>
```

```
</div>
```

```
==Quality Management==
```

```
<div class="flexwrapper">
```

```
<div class="shadow">[[File:3 1-Page assignments-thumb.  
png|alt=Page assignments|border|center|300x300px|Page  
assignments|link=https://youtu.be/Xp16ooC8njc]]<span  
class="time">4:05</span></div>
```

```
<div class="shadow">[[File:3 1-Reminders-thumb.  
png|alt=Reminders|border|center|300x300px|Reminders|link  
=https://youtu.be/AY73tL-JH-E]]<span class="time">3:03<  
/span></div>
```

```
<div class="shadow">[[File:3 1-Expiry-thumb.  
png|alt=Expiry|border|center|300x300px|Expiry|link=https://  
youtu.be/xVmTvME3ldk]]<span class="time">3:57</span><  
/div>
```

```
</div>
```

```
==Administration==
```

```
<div class="flexwrapper">
```

```
<div class="shadow">[[File:3 1-Rights management-thumb.  
png|alt=Rights  
management|border|center|300x300px|Rights  
management|link=https://youtu.be/ljSx13hmfXk]]<span  
class="time">10:13</span></div>
```

```
</div>
```

```
==Semantic MediaWiki==
```

```
<div class="flexwrapper">
```

```
<div class="shadow">[[File:SMW_Tutorials-thumb.  
png|alt=Semantic MediaWiki  
Tutorials|border|center|300x300px|Semantic MediaWiki  
Tutorials|link=https://www.youtube.com/playlist?  
list=PLw2YgbWET_ph1IGqIyiZD8w9FIHIYASui]]<span class="time">Tutorial series for SMW</span></div>
```

```
</div>
```

[[en:{{PAGENAME}}]]

[[de:Tutorials]]

\_HIDETITLE\_

Revision as of 15:00, 11 January 2022

Contents

1 Tutorials .....	5
1.1 Basics .....	5
1.2 Quality Management .....	5
1.3 Administration .....	5
1.4 Semantic MediaWiki .....	5

## Tutorials

Template:Hinweisbox

### Basics

---

	Menus and navigation
5:04	
	Personalization
6:54	
	Using the search
8:15	
	Creating a page
3:49	
	File:3 1-Elements of a wiki page - thumb.png
5:50	
	Adding images and PDFs
5:07	
	Formatting text
7:25	
	Formatting text
8:00	
	Namespaces
4:33	
	Renaming and moving a page
3:06	
	Deleting a page
3:51	
	File:thumb-plain.png

### Quality Management

---

	Page assignments
4:05	
	Reminders
3:03	
	Expiry
3:57	

### Administration

---

	File:3 1-Rights management-thumb.png
10:13	

### Semantic MediaWiki

---

Semantic MediaWiki Tutorials

## User:PraktiED: Difference between revisions

[Latest revision as of 11:32, 20 December 2021](#) ([view source](#))

[Redaktion](#) ([talk](#) | [contribs](#))

([create user page](#))

(No difference)

---

**Latest revision as of 11:32, 20 December 2021**

## User:Ptechnik: Difference between revisions

[Latest revision as of 13:27, 14 December 2021](#) ([view source](#))

[Redaktion](#) ([talk](#) | [contribs](#))

([create user page](#))

(No difference)

---

**Latest revision as of 13:27, 14 December 2021**

## Video-Tutorials: Difference between revisions

[Latest revision as of 13:18, 8 February 2024](#) ([view source](#))

[Margit Link-Rodrigue](#) ([talk](#) | [contribs](#))


No edit summary

[Tag](#): [Visual edit](#)

(No difference)

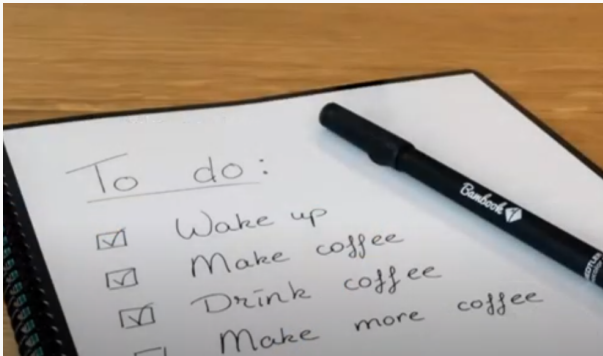

---

**Latest revision as of 13:18, 8 February 2024**

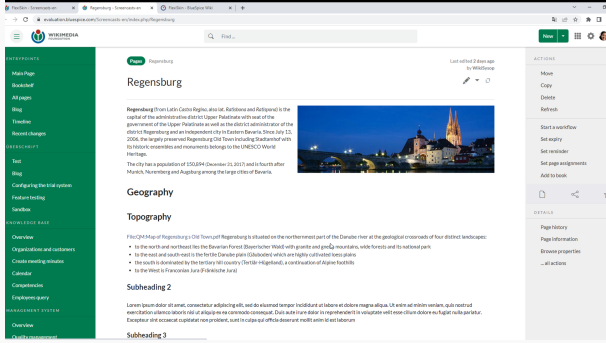

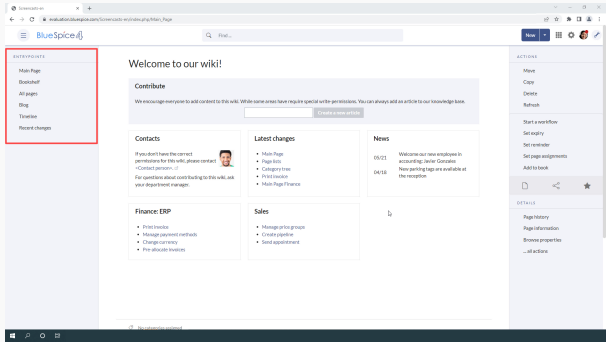

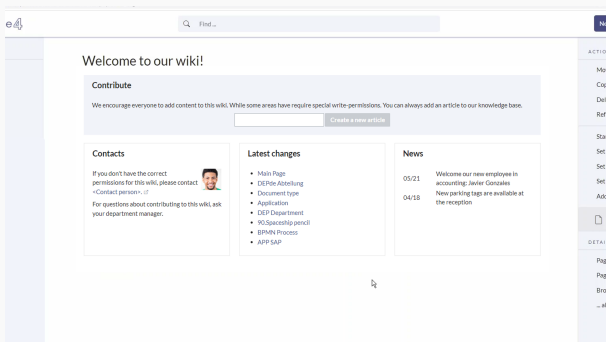

**Note:** All videos are opened directly in  [YouTube](#).

There are additional videos on the German helpdesk ([German language videos](#)).

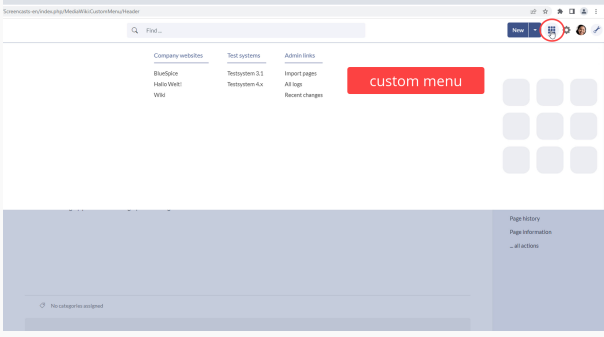

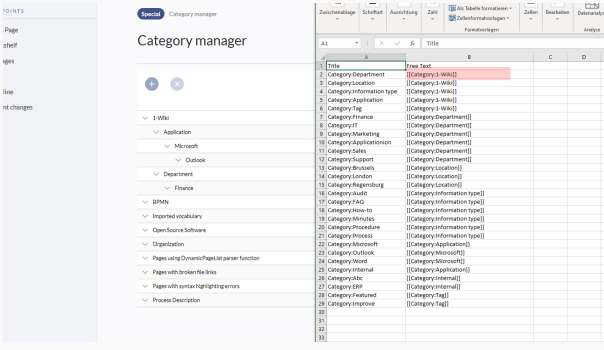

## Features

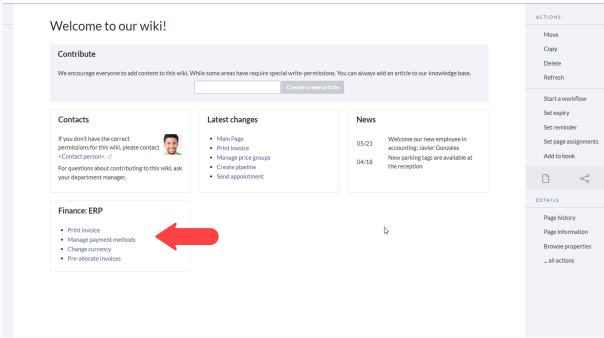

	Video	Description	Duration (in mins)	Required permissions role
	 <a href="#">Mentions and Tasks</a>	A quick tutorial for adding mentions and tasks to a page (available with BlueSpice <b>4.4</b> +) <i>Video excerpt from the BlueSpice presentations at <a href="#">SMWcon 2023</a>.</i>	4:39	editor

Organizing a new wiki

	Video	Description	Duration (in mins)	Required permissions role
	 FlexiSkin	With FlexiSkin, you can customize your wiki design — for example: logo, colors, or fonts — in minutes.	6:30	admin, structuremanag
	 Main navigation	By default, some links are provided as entry points to the wiki. Wiki administrators can deactivate these links in the configuration manager if needed. In addition, custom links can be added here.	4:30	admin, structuremanag
	 Main page	This video shows you a convenient way to create a custom homepage layout. It can be applied to any wiki page.	7:43	editor
		Custom menu		



	Video	Description	Duration (in mins)	Required permissions role
	 Custom menu	<p>is an additional menu option with configurable items. It appears as a mega menu when expanded. Menu items can be modified by editing the page <code>MediaWiki:CustomMenu/Header</code>.</p>	2:30	administrator, structuremanag
	 Categories	<p>In addition to namespaces, categories are an important organizational principle in the wiki. They allow pages to be grouped and automatically linked to the associated category pages.</p>	7:53	editor, administrator (import)
		<p>Page lists are dynamically created links to a group of pages based on certain selection criteria.</p>		

	Video	Description	Duration (in mins)	Required permissions role
	 Category and page lists	BlueSpice has different mechanisms through which these lists can be created.	5:09	editor