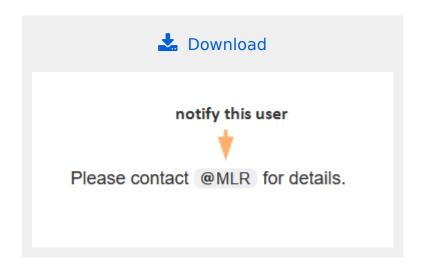


Contents



Templates download/Mention

This template gives users a quick way of creating a user mention by simply typing {{ (opening the template dialog) and then selecting the template @ .
Optionally, users can activate (email or wiki) notifications if they are mentionned on the wiki.



Importing the template

The import file is included in the archive file *HW-mention.zip*. Unpack the zip file first.

On the page *Special:Import,* follow these steps:

- 1. Select file and choose HW-mention.xml.
- 2. Enter an interwiki prefix. Since this field is required, simply add hw (for hallowelt).
- 3. **Keep** the selection *Import to default locations*.
- 4. Click Upload file....

The template is now available in your wiki.

Important! If, after importing the template to your wiki, the input field is not displayed when you first integrate the template into a wiki page, you need to open the template in the *Template* namespace, make a "null-edit" change (e.g., insert spaces) and save the template. The input field should now be displayed correctly when using the template.

Pages included in the import

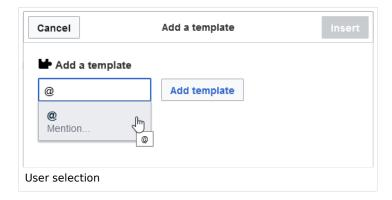
The xml import creates the following files in your wiki:

- Template:@
- Template:@/styles.css

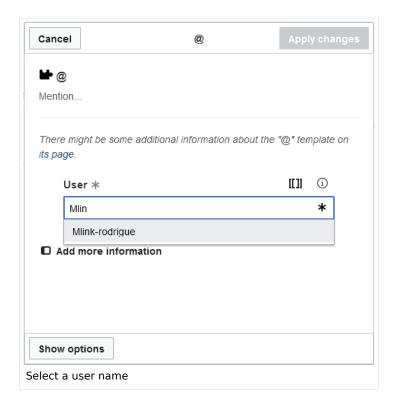
Using the template

- 1. **Enter** {{ in visual editing mode.
- 2. **Choose** the template @ .





3. Select a user name.



4. Click "Save changes".

Activate notifications

Users can activate notifications for mentions in their personal preferences :

- 1. **Select** the tab *Notifications*.
- 2. **Activate** the notifications options for mentions.
- 3. **Save** your changes.



User profile	Appearance	Editing	Recent changes	Watchlist 1 No	otifications
Notifications					
TVOUIICACIONS					
Email options	3				
	Send me:	ndividual no	otifications as they com	e in 🗸	
	Send to:	ik rodrigosi	(Chang	ge or remove email	address)
Notify me abo	out these events				
		Web	Email		
Talk page m	nessage 3				
Administrati	ve tasks 🗿				
Page creation	on 🛭				
Actions on p	pages in watchlist	0			
Comments on watched ent		es 🗌			
Notify me when s to my user page.)a	ges			ß
Mention 🔾	}	✓	2		
Page link 6					
User rights	change 🛭				
Save 3 estore all default settings (in all sections)					
Activating notifications					