

Contents

Reference:BlueSpiceReadConfirmation	2
2. Manual:Extension/BlueSpiceConfigManager	
3. Manual:Extension/BlueSpiceDiscovery	17
4. Manual:Extension/BlueSpiceSocial	24
5. Manual:Extension/BlueSpiceSocialBlog	31
6. Manual:Extension/BlueSpiceSocialWikiPage	39
7. Manual:MagicWords	47
8. Reference:BlueSpiceSocial	55
9. Template:AskList	62
10. User:Margit.link-rodrigue	69



VisualWikitext

Revision as of 10:49, 22 September 2022 (view source)

Margit Link-Rodrigue (talk | contribs)

No edit summary

Tag: 2017 source edit

Latest revision as of 10:39, 29 September 2022 (view source)

Margit Link-Rodrigue (talk | contribs)

No edit summary

Tag: Visual edit

Line 1: Line 1: <noinclude>This template produces a standard list for <bookshelf src="Book:User manual" /> semantic queries. The style can be selected as needed.</noinc lude> <includeonly><templatestyles src="AskList/styles.css"/> {{DISPLAYTITLE:Introduction to BlueSpice Social}} <div class="smwpagelist {{{smwstyle|}}} col{{{smwcols|} }}">{{#ask:{{{smwarg|}}}} [[Modification date::+]] |format=plainlist "BlueSpiceSocial" is a set of extensions that add social features around a wiki page. It allows users to quickly communicate on the wiki and to express their opinion on pages. smwimg? ==Scope== |template=AskList/{{#if: {{{smwstyle|}}}|{{{smwstyle}}}}| BlueSpice Social contains the following functionality: }}</div></includeonly> *'''User profile:''' Provides the page "User:<username>." <noinclude> *"'Attachments:" Connects uploaded files to wiki pages. <templatedata> *"'Discussions:" Enables discussions with comments created on wiki pages. Discussion entries can be marked as "closed". *'''Activities:''' Automatically creates pages in the "SocialEntity" namespace to track page edits and creations. "params": { *"Blog:" Provides the special page "Special:Blog". A blog view can also be embedded into individual wiki pages. "smwcols": { *'''Microblog:''' Similar to blog entries, but without a headline "label": "Columns", *'''Timeline:''' A chronological list of all social entities. The tim eline filter can be used for displaying social entities on wiki "default": "3", <section end="training-slides" /><section end="training-</pre> maintainer"/> "suggested": true ==User profile== "smwstyle": { Every user has a profile that is displayed on the page "User: <username>". Users can access their user profile by clicking on "Profile" in the user menu (located in the [[Manual: Extension/BlueSpiceDiscovery|header bar]]). "label": "Style", "suggested": true The user profile shows the user's basic information (depending on the wiki setup) and the user's profile image.



```
Below the user info, the user's wiki activities are listed:
         },
                                                                   Comments the user made, actions on pages, and in general
                                                                   the user's activity on the wiki. It also allows other users to
                                                                   leave comments on the user's profile page.[[File:Profile1a-
                                                                   en.png|thumb|User profile|alt=User profile|center|650x650px
                                                                   ==Discussions==
         "smwarg": {
              "label": "Query arguments",
                                                                   BlueSpiceSocial integrates a discussion section at the
                                                                   bottom of every wiki page. This section allows users to
                                                                   create comments directly on a wiki page. If it is the first
                                                                   entry in a discussion, the discussion page is automatically
                                                                   created at this time if this is configured in the [[Manual:Exte
                                                                   nsion/BlueSpiceConfigManager|Configuration manager]].
              "suggested": true
                                                                   The discussion section can be disabled on the page-level by
                                                                   adding the [[Manual:MagicWords|MagicWord]] "<nowiki> N
                                                                   ODISCUSSION_</nowiki>" to the page in source editing
                                                                   mode.
         "smwimg": {
              "label": "Image",
                                                                   ==Timeline==
              "suggested": true
                                                                   [[File:Timeline1a-en.png|thumb|alt=Timeline|center|650x650
                                                                   px Timeline]]
                                                                   Timeline is a special page that provides an overview of all
                                                                   social conversations on the wiki.
    By default, it is listed on the "Main navigation". You can
                                                                   also access the page directly at <code>Special:Timeline</co
                                                                   de>.
    "format": "inline",
                                                                   On this page, users can sort and filter existing social entries
                                                                   or create new entries.
    "paramOrder": [
         "smwarg",
                                                                   ===Creating new entries===
         "smwcols"
                                                                   To create a new entry, click on the "Plus" icon to add a new
                                                                   timeline entry:
         "smwstyle",
         "smwimg"
                                                                   *"Blog entry": [[#Blog|Blog]] is used for topics to be shared
                                                                   with other users on the wiki
                                                                   *"'Microblog": Like a blog entry, but without titles. It should
                                                                   be used for a short entry, e.g., a quick announcement.
                                                                   *"'Discussion topic": Adds a discussion entry to a particular
                                                                   wiki page.
</templatedata>
</noinclude>
                                                                   ===Interacting with social entities===
                                                                   Every entry in the timeline is called a social entity.
                                                                   Depending on the type of social entity, the following
                                                                   interaction options exist:
```



Clicking on "Comments" opens all current comments and allows users to add a comment (if user has the necessary permissions).	
	_
*''Recommend:'' Number of users that recommended the entity. Uers can add a recommendation by clicking on "Recommend".	
*'''Linked articles:''' Number of articles linked to this entity Clicking on "Linked articles" shows the list of linked articles	5.
*"'Watch/Unwatched:"' Shows if the user is currently watching the entity (the receives notifications when the entity is changed). Clicking on Watch or Unwatch changes the state of watching.	
*"'Resolved/Unresolved": The status of the entity. Some entities, like discussions on a question can have a status attached to them, so that other users know if the question i answered.	is
==Blog==	
[[Manual:Extension/Blog Blog]] is a special page showing ar overview of all blog entities available on the wiki. By defaul it is listed on the "Main navigation." You can also access the page directly at <code>Special:Blog</code> .	lt,
Users can sort and filter the list entries by clicking on the icons above the list.	
Learn how to [[Manual:Extension /BlueSpiceSocialBlog include the blog on any wiki page]].	
==Permissions==	
==Permissions== From BlueSpice version 3.2.7 the following roles have associated "social" permissions. Earlier versions have no option to limit the creation and editing of blog entries by using the role "commenter."	
From BlueSpice version 3.2.7 the following roles have associated "social" permissions. Earlier versions have no option to limit the creation and editing of blog entries by	
From BlueSpice version 3.2.7 the following roles have associated "social" permissions. Earlier versions have no option to limit the creation and editing of blog entries by using the role "commenter."	
From BlueSpice version 3.2.7 the following roles have associated "social" permissions. Earlier versions have no option to limit the creation and editing of blog entries by using the role "commenter." 	
From BlueSpice version 3.2.7 the following roles have associated "social" permissions. Earlier versions have no option to limit the creation and editing of blog entries by using the role "commenter." class="contenttable-blue" style=""	
From BlueSpice version 3.2.7 the following roles have associated "social" permissions. Earlier versions have no option to limit the creation and editing of blog entries by using the role "commenter." class="contenttable-blue" style="" !Rechte/Rolle	
From BlueSpice version 3.2.7 the following roles have associated "social" permissions. Earlier versions have no option to limit the creation and editing of blog entries by using the role "commenter." class="contenttable-blue" style="" !Rechte/Rolle !commenter	
From BlueSpice version 3.2.7 the following roles have associated "social" permissions. Earlier versions have no option to limit the creation and editing of blog entries by using the role "commenter." chr /> class="contenttable-blue" style="" Rechte/Rolle commenter leditor	
From BlueSpice version 3.2.7 the following roles have associated "social" permissions. Earlier versions have no option to limit the creation and editing of blog entries by using the role "commenter." Sor /> class="contenttable-blue" style="" Rechte/Rolle commenter editor ladmin	
From BlueSpice version 3.2.7 the following roles have associated "social" permissions. Earlier versions have no option to limit the creation and editing of blog entries by using the role "commenter." chr /> class="contenttable-blue" style="" Rechte/Rolle commenter editor ladmin maintenance- maintenance-	
From BlueSpice version 3.2.7 the following roles have associated "social" permissions. Earlier versions have no option to limit the creation and editing of blog entries by using the role "commenter." class="contenttable-blue" style="" Rechte/Rolle commenter editor ladmin maintenance- 	
From BlueSpice version 3.2.7 the following roles have associated "social" permissions. Earlier versions have no option to limit the creation and editing of blog entries by using the role "commenter." class="contenttable-blue" style="" Rechte/Rolle commenter editor ladmin maintenance- ladmin Berechtigung	
From BlueSpice version 3.2.7 the following roles have associated "social" permissions. Earlier versions have no option to limit the creation and editing of blog entries by using the role "commenter." chr /> class="contenttable-blue" style="" Rechte/Rolle commenter editor ladmin maintenance- Berechtigung -	
From BlueSpice version 3.2.7 the following roles have associated "social" permissions. Earlier versions have no option to limit the creation and editing of blog entries by using the role "commenter." **style=""" **contenttable-blue" style="" **! **Rechte/Rolle **! **leditor **! **leditor **! **ladmin **! **leditor **! **led	
From BlueSpice version 3.2.7 the following roles have associated "social" permissions. Earlier versions have no option to limit the creation and editing of blog entries by using the role "commenter." Sor /> class="contenttable-blue" style="" Rechte/Rolle commenter editor ladmin maintenance- Berechtigung	



x
social-blog
I -
Comment on blog entry
ļx
x
x
x
social-blog-comment
I-
Create and edit microblog entry
x
ļx
ļx
ļx
social-microblog
I-
Comment on microblog entry
x
x
x
ļx
social-microblog-comment
I-
Create discussion entry
ļx
x
ļx
ļx
social-topics
Į-
Comment on discussion entry
ļx
ļx
x
x
social-topics-comment
I.



Create and edit attachments
[x
x
x
ļx
soical-stash
[}
The comments function for blog, microblog and discussion entries can be deactivated in the LocalSettings-file on the server.
== <span class="mw-headline" id="Deaktivieren der Komme
ntarfunktion" style="box-sizing: inherit;">Deactivating the comments feature ==
The comment function for comments on blog, microblog and discussion entries can be deactivated in the LocalSettings file on the server.
\$bsgSocialCanHaveChildrenBlacklist = [
'blog', // disable comments on blog
'topic', // diable comments on discussion topics
'microblog' // disable comments on microblogs
l;
 {{Box Links-en
Topic1=[[Manual:Extension/BlueSpiceSocialBlog Blog]]
Topic4=[[Reference:BlueSpiceSocial]]
Topic5=
Topic2=[[Manual:Extension BlueSpiceSocialWikiPage Discussions and Attachments]]
Topic6=
))
[[en:{{FULLPAGENAME}}]]
[[de:Handbuch:Erweiterung/BlueSpiceSocial]]
[[Category:Social]]



Latest revision as of 10:39, 29 September 2022

BlueSpiceSocial is a set of extensions that add social features around a wiki page. It allows users to quickly communicate on the wiki and to express their opinion on pages.

Contents	
1 Scope	8
2 User profile	8
3 Discussions	9
4 Timeline	9
4.1 Creating new entries	9
4.2 Interacting with social entities	9
5 Blog	
6 Permissions	
7 Deactivating the comments feature	10
8 Related info	11



Scope

BlueSpice Social contains the following functionality:

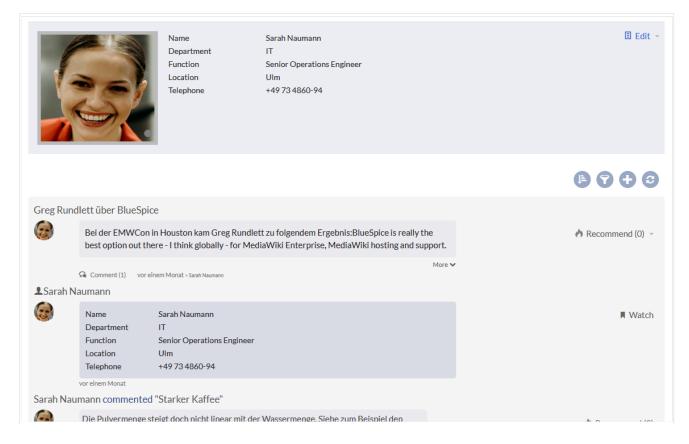
- **User profile:** Provides the page *User:<username>.*
- Attachments: Connects uploaded files to wiki pages.
- Discussions: Enables discussions with comments created on wiki pages. Discussion entries can be marked as "closed".
- Activities: Automatically creates pages in the *SocialEntity* namespace to track page edits and creations.
- Blog: Provides the special page Special:Blog. A blog view can also be embedded into individual wiki pages.
- Microblog: Similar to blog entries, but without a headline.
- **Timeline:** A chronological list of all social entities. The timeline filter can be used for displaying social entities on wiki pages.

User profile

Every user has a profile that is displayed on the page *User:*<*username*>. Users can access their user profile by clicking on *Profile* in the user menu (located in the header bar).

The user profile shows the user's basic information (depending on the wiki setup) and the user's profile image.

Below the user info, the user's wiki activities are listed: Comments the user made, actions on pages, and in general the user's activity on the wiki. It also allows other users to leave comments on the user's profile page.





User profile

Discussions

BlueSpiceSocial integrates a discussion section at the bottom of every wiki page. This section allows users to create comments directly on a wiki page. If it is the first entry in a discussion, the discussion page is automatically created at this time if this is configured in the Configuration manager.

The discussion section can be disabled on the page-level by adding the MagicWord NODISCUSSION to the page in source editing mode.

Timeline



Timeline is a special page that provides an overview of all social conversations on the wiki.

By default, it is listed on the *Main navigation*. You can also access the page directly at Special: Timeline. On this page, users can sort and filter existing social entries or create new entries.

Creating new entries

To create a new entry, click on the "Plus" icon to add a new timeline entry:

- Blog entry: Blog is used for topics to be shared with other users on the wiki
- Microblog: Like a blog entry, but without titles. It should be used for a short entry, e.g., a quick announcement.
- Discussion topic: Adds a discussion entry to a particular wiki page.

Interacting with social entities

Every entry in the timeline is called a social entity. Depending on the type of social entity, the following interaction options exist:

• **Comments:** Number of comments related to the entity. Clicking on *Comments* opens all current comments and allows users to add a comment (if user has the necessary permissions).



- Recommend: Number of users that recommended the entity. Uers can add a recommendation by clicking on *Recommend*.
- **Linked articles:** Number of articles linked to this entity Clicking on *Linked articles* shows the list of linked articles.
- **Watch/Unwatched:** Shows if the user is currently watching the entity (the receives notifications when the entity is changed). Clicking on Watch or Unwatch changes the state of watching.
- **Resolved/Unresolved**: The status of the entity. Some entities, like discussions on a question can have a status attached to them, so that other users know if the question is answered.

Blog

Blog is a special page showing an overview of all blog entities available on the wiki. By default, it is listed on the *Main navigation*. You can also access the page directly at Special:Blog. Users can sort and filter the list entries by clicking on the icons above the list.

Learn how to include the blog on any wiki page.

Permissions

From BlueSpice version 3.2.7 the following roles have associated "social" permissions. Earlier versions have no option to limit the creation and editing of blog entries by using the role *commenter*.

Rechte/Rolle	commenter	editor	admin	maintenance- admin	Berechtigung
Create and edit blog entry		x	x	х	social-blog
Comment on blog entry	х	x	x	х	social-blog-comment
Create and edit microblog entry	x	x	x	x	social-microblog
Comment on microblog entry	x	x	x	х	social-microblog- comment
Create discussion entry	x	x	x	х	social-topics
Comment on discussion entry	х	x	x	х	social-topics-comment
Create and edit attachments	х	x	x	х	soical-stash

The comments function for blog, microblog and discussion entries can be deactivated in the LocalSettings-file on the server.

Deactivating the comments feature

The comment function for comments on blog, microblog and discussion entries can be deactivated in the LocalSettings file on the server.



```
$bsgSocialCanHaveChildrenBlacklist = [
    'blog', // disable comments on blog
    'topic', // diable comments on discussion topics
    'microblog' // disable comments on microblogs
];
```

Related info

- Blog
- Discussions and Attachments
- Reference:BlueSpiceSocial

Config manager

Browse history interactively VisualWikitext

Revision as of 19:19, 18 March 2022 (view source)

Margit Link-Rodrigue (talk | contribs)

No edit summary

← Older edit

Latest revision as of 10:39, 29 September 2022 (view source)

Margit Link-Rodrigue (talk | contribs)

No edit summary

Tag: Visual edit

Line 19:

The user profile shows the user's basic information (depending on the wiki setup) and the user's profile image.

Below the user info, the user's wiki activities are listed: Comments the user made, actions on pages, and in general the user's activity on the wiki. It also allows other users to leave comments on the user's profile page.[[File:Profile1a-en.png|thumb|User profile|alt=User profile|center|650x650px]]

==Attachments==

For every content page on the wiki, BlueSpiceSocial integrates an attachments section. This section shows the files that are related to the particular page. Users can add or remove files to and from this section by clicking on the "..." icon at the bottom of the section. Clicking on this icon links to "Special:Attachments/Page name", which allows managing the files attached to a particular page.

Users can attach files that are already uploaded to the wiki by clicking on the "Plus" button and selecting a file. Or, users can upload new files to be attached by dropping files into the marked area or by clicking the same area to select the files to upload.

Line 19:

The user profile shows the user's basic information (depending on the wiki setup) and the user's profile image.

Below the user info, the user's wiki activities are listed: Comments the user made, actions on pages, and in general the user's activity on the wiki. It also allows other users to leave comments on the user's profile page.[[File:Profile1a-en.png|thumb|User profile|alt=User profile|center|650x650px]]





This page also shows the history of file attachments for the page.

Page attachments can be disabled in the Page by adding the [[Manual:MagicWords|MagicWord]] "<nowiki>__NOSTASH__</nowiki>" to the page in source editing mode.

[[File:Anhang-en.png|alt=Attachments on a wiki page|center|thumb|650x650px|Attachments on a wiki page]]

==Discussions==

Like page attachments, BlueSpiceSocial integrates a discussion section at the bottom of every wiki page. This section allows users to create comments directly on a wiki page without having to switch to the discussions page. If it is the first entry in a discussion, the discussion page is automatically created at this time.

The discussion section can be disabled **in** the **Page** by adding the [[Manual:MagicWords[MagicWord]] "<nowiki>_NODISCUSSION_</nowiki>" to the page in source editing mode.

==Timeline==

Line 67:

From BlueSpice version 3.2.7 the following roles have associated "social" permissions. Earlier versions have no option to limit the creation and editing of blog entries by using the role "commenter."

 $\{ | class="contenttable-blue" \}$

!Rechte/Rolle

!commenter

Line 136:

{{Box Links-en

|Topic1=[[Manual:Extension/BlueSpiceSocialBlog|Blog]]

|Topic4=[[Manual:Extension/BlueSpiceSocialComments|Socialcomments]]

|Topic5=[[Manual:Extension/BlueSpiceSocialProfile|User | Profile|1

|Topic2=[[Manual:Extension/BlueSpiceSocialWikiPage|Discussions and Attachments]]

|Topic6=[[Reference:BlueSpiceSocial]]

}}

==Discussions==

BlueSpiceSocial integrates a discussion section at the bottom of every wiki page. This section allows users to create comments directly on a wiki page. If it is the first entry in a discussion, the discussion page is automatically created at this time **if this is configured in the [[Manual:Extension**]

/BlueSpiceConfigManager|Configuration manager]].

The discussion section can be disabled **on** the **page-level** by adding the [[Manual:MagicWords|MagicWord]]

"<nowiki>_NODISCUSSION__</nowiki>" to the page in source editing mode.

==Timeline==

Line 55:

From BlueSpice version 3.2.7 the following roles have associated "social" permissions. Earlier versions have no option to limit the creation and editing of blog entries by using the role "commenter."

{| class="contenttable-blue" style=""

!Rechte/Rolle

!commenter

Line 124:

{{Box Links-en

|Topic1=[[Manual:Extension/BlueSpiceSocialBlog|Blog]]

|Topic4=[[Reference:BlueSpiceSocial]]

|Topic5=

|Topic2=[[Manual:Extension/BlueSpiceSocialWikiPage|Discussions and Attachments]]

|Topic6=

}}



Latest revision as of 10:39, 29 September 2022

BlueSpiceSocial is a set of extensions that add social features around a wiki page. It allows users to quickly communicate on the wiki and to express their opinion on pages.

Contents	
1 Scope	14
2 User profile	14
3 Discussions	
4 Timeline	
4.1 Creating new entries	
4.2 Interacting with social entities	15
5 Blog	16
6 Permissions	16
7 Deactivating the comments feature	16
8 Related info	17



Scope

BlueSpice Social contains the following functionality:


- User profile: Provides the page User:<username>.
- Attachments: Connects uploaded files to wiki pages.
- Discussions: Enables discussions with comments created on wiki pages. Discussion entries can be marked as "closed".
- Activities: Automatically creates pages in the *SocialEntity* namespace to track page edits and creations.
- Blog: Provides the special page Special:Blog. A blog view can also be embedded into individual wiki pages.
- Microblog: Similar to blog entries, but without a headline.
- **Timeline:** A chronological list of all social entities. The timeline filter can be used for displaying social entities on wiki pages.

User profile

Every user has a profile that is displayed on the page *User:*<*username*>. Users can access their user profile by clicking on *Profile* in the user menu (located in the header bar).

The user profile shows the user's basic information (depending on the wiki setup) and the user's profile image.

Below the user info, the user's wiki activities are listed: Comments the user made, actions on pages, and in general the user's activity on the wiki. It also allows other users to leave comments on the user's profile page.





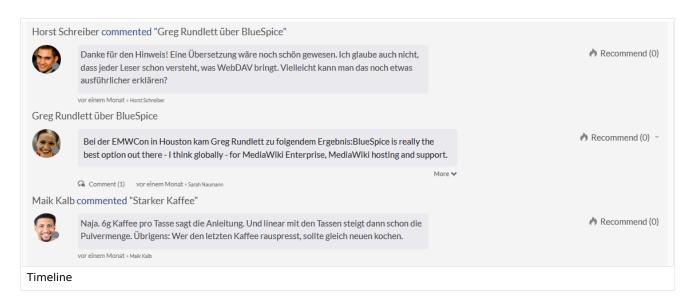
User profile

Discussions

BlueSpiceSocial integrates a discussion section at the bottom of every wiki page. This section allows users to create comments directly on a wiki page. If it is the first entry in a discussion, the discussion page is automatically created at this time if this is configured in the Configuration manager.

The discussion section can be disabled on the page-level by adding the MagicWord NODISCUSSION to the page in source editing mode.

Timeline



Timeline is a special page that provides an overview of all social conversations on the wiki.

By default, it is listed on the *Main navigation*. You can also access the page directly at Special: Timeline. On this page, users can sort and filter existing social entries or create new entries.

Creating new entries

To create a new entry, click on the "Plus" icon to add a new timeline entry:

- Blog entry: Blog is used for topics to be shared with other users on the wiki
- Microblog: Like a blog entry, but without titles. It should be used for a short entry, e.g., a quick announcement.
- Discussion topic: Adds a discussion entry to a particular wiki page.

Interacting with social entities

Every entry in the timeline is called a social entity. Depending on the type of social entity, the following interaction options exist:

• **Comments:** Number of comments related to the entity. Clicking on *Comments* opens all current comments and allows users to add a comment (if user has the necessary permissions).



- Recommend: Number of users that recommended the entity. Uers can add a recommendation by clicking on *Recommend*.
- **Linked articles:** Number of articles linked to this entity Clicking on *Linked articles* shows the list of linked articles.
- **Watch/Unwatched:** Shows if the user is currently watching the entity (the receives notifications when the entity is changed). Clicking on Watch or Unwatch changes the state of watching.
- **Resolved/Unresolved**: The status of the entity. Some entities, like discussions on a question can have a status attached to them, so that other users know if the question is answered.

Blog

Blog is a special page showing an overview of all blog entities available on the wiki. By default, it is listed on the *Main navigation*. You can also access the page directly at Special:Blog. Users can sort and filter the list entries by clicking on the icons above the list.

Learn how to include the blog on any wiki page.

Permissions

From BlueSpice version 3.2.7 the following roles have associated "social" permissions. Earlier versions have no option to limit the creation and editing of blog entries by using the role *commenter*.

Rechte/Rolle	commenter	editor	admin	maintenance- admin	Berechtigung
Create and edit blog entry		x	x	х	social-blog
Comment on blog entry	х	x	x	х	social-blog-comment
Create and edit microblog entry	x	x	x	x	social-microblog
Comment on microblog entry	x	x	x	х	social-microblog- comment
Create discussion entry	х	x	x	х	social-topics
Comment on discussion entry	х	x	x	х	social-topics-comment
Create and edit attachments	х	x	x	х	soical-stash

The comments function for blog, microblog and discussion entries can be deactivated in the LocalSettings-file on the server.

Deactivating the comments feature

The comment function for comments on blog, microblog and discussion entries can be deactivated in the LocalSettings file on the server.



```
$bsgSocialCanHaveChildrenBlacklist = [
    'blog', // disable comments on blog
    'topic', // diable comments on discussion topics
    'microblog' // disable comments on microblogs
];
```

Related info

- Blog
- Discussions and Attachments
- Reference:BlueSpiceSocial
- Technical Reference: BlueSpiceSocial

Technical Reference: BlueSpiceSocial

Technical Reference: BlueSpiceDiscovery

Technical Reference: BlueSpiceConfigManager



Manual:Extension/BlueSpiceSocial: Difference between revisions

Browse history interactively VisualWikitext

Revision as of 19:19, 18 March 2022 (view source)

Margit Link-Rodrigue (talk | contribs)

No edit summary

← Older edit

Latest revision as of 10:39, 29 September 2022 (view source)

Margit Link-Rodrigue (talk | contribs)

No edit summary

Tag: Visual edit

Line 19:

The user profile shows the user's basic information (depending on the wiki setup) and the user's profile image.

Below the user info, the user's wiki activities are listed: Comments the user made, actions on pages, and in general the user's activity on the wiki. It also allows other users to leave comments on the user's profile page.[[File:Profile1a-en.png|thumb|User profile|alt=User profile|center|650x650px]]

==Attachments==

For every content page on the wiki, BlueSpiceSocial integrates an attachments section. This section shows the files that are related to the particular page. Users can add or remove files to and from this section by clicking on the "..." icon at the bottom of the section. Clicking on this icon links to "Special:Attachments/Page_name", which allows managing the files attached to a particular page.

Users can attach files that are already uploaded to the wiki by clicking on the "Plus" button and selecting a file. Or, users can upload new files to be attached by dropping files into the marked area or by clicking the same area to select the files to upload.

This page also shows the history of file attachments for the page.

Page attachments can be disabled in the Page by adding the [[Manual:MagicWords|MagicWord]] "<nowiki>__NOSTASH__</nowiki>" to the page in source editing mode.

[[File:Anhang-en.png|alt=Attachments on a wiki page|center|thumb|650x650px|Attachments on a wiki page]]

==Discussions==

Like page attachments, BlueSpiceSocial integrates a discussion section at the bottom of every wiki page. This section allows users to create comments directly on a wiki page without having to switch to the discussions page. If it is the first entry in a discussion, the discussion page is automatically created at this time.

Line 19:

The user profile shows the user's basic information (depending on the wiki setup) and the user's profile image.

Below the user info, the user's wiki activities are listed: Comments the user made, actions on pages, and in general the user's activity on the wiki. It also allows other users to leave comments on the user's profile page.[[File:Profile1a-en.png|thumb|User profile|alt=User profile|center|650x650px]]

==Discussions==

BlueSpiceSocial integrates a discussion section at the bottom of every wiki page. This section allows users to create comments directly on a wiki page. If it is the first entry in a discussion, the discussion page is automatically created at this time **if this is configured in the [[Manual:Extension**]

/BlueSpiceConfigManager|Configuration manager]].



MAAIN	
The discussion section can be disabled in the Page by adding the [[Manual:MagicWords MagicWord]] " <nowiki>_NODISCUSSION_</nowiki> " to the page in source editing mode.	The discussion section can be disabled on the page-level by adding the [[Manual:MagicWords MagicWord]] " <nowiki>_NODISCUSSION_</nowiki> " to the page in source editing mode.
==Timeline==	==Timeline==
e 67:	Line 55:
From BlueSpice version 3.2.7 the following roles have associated "social" permissions. Earlier versions have no option to limit the creation and editing of blog entries by using the role "commenter."	From BlueSpice version 3.2.7 the following roles have associated "social" permissions. Earlier versions have no option to limit the creation and editing of blog entries by using the role "commenter."
{ class="contenttable-blue"	{ class="contenttable-blue " style=" "
!Rechte/Rolle	!Rechte/Rolle
!commenter	!commenter
e 136:	Line 124:
 {{Box Links-en	 {{Box Links-en
Topic1=[[Manual:Extension/BlueSpiceSocialBlog Blog]]	Topic1=[[Manual:Extension/BlueSpiceSocialBlog Blog]]
Topic4=[[Manual:Extension/BlueSpiceSocialComments Socialcomments]]	Topic4=[[Reference : BlueSpiceSocial]]
Topic5=[[Manual:Extension/BlueSpiceSocialProfile User Profile]]	Topic5=
Topic2=[[Manual:Extension/BlueSpiceSocialWikiPage Discussions and Attachments]]	Topic2=[[Manual:Extension/BlueSpiceSocialWikiPage Discussions and Attachments]]
Topic6= <mark>[[Reference:BlueSpiceSocial]]</mark>	Topic6=
}}	}}



Latest revision as of 10:39, 29 September 2022

BlueSpiceSocial is a set of extensions that add social features around a wiki page. It allows users to quickly communicate on the wiki and to express their opinion on pages.

Contents	
1 Scope	21
2 User profile	21
3 Discussions	22
4 Timeline	22
4.1 Creating new entries	22
4.2 Interacting with social entities	22
5 Blog	
6 Permissions	23
7 Deactivating the comments feature	23
8 Related info	24



Scope

BlueSpice Social contains the following functionality:


- User profile: Provides the page User:<username>.
- Attachments: Connects uploaded files to wiki pages.
- Discussions: Enables discussions with comments created on wiki pages. Discussion entries can be marked as "closed".
- Activities: Automatically creates pages in the *SocialEntity* namespace to track page edits and creations.
- Blog: Provides the special page Special:Blog. A blog view can also be embedded into individual wiki pages.
- Microblog: Similar to blog entries, but without a headline.
- **Timeline:** A chronological list of all social entities. The timeline filter can be used for displaying social entities on wiki pages.

User profile

Every user has a profile that is displayed on the page *User:*<*username*>. Users can access their user profile by clicking on *Profile* in the user menu (located in the header bar).

The user profile shows the user's basic information (depending on the wiki setup) and the user's profile image.

Below the user info, the user's wiki activities are listed: Comments the user made, actions on pages, and in general the user's activity on the wiki. It also allows other users to leave comments on the user's profile page.





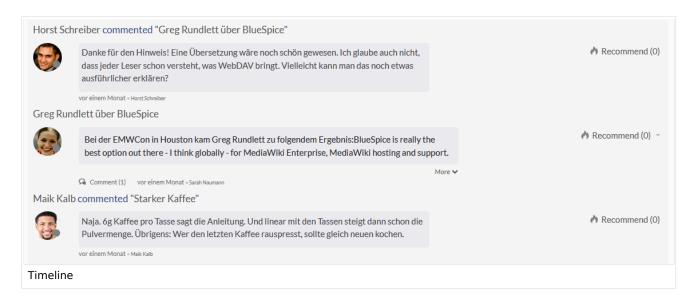
User profile

Discussions

BlueSpiceSocial integrates a discussion section at the bottom of every wiki page. This section allows users to create comments directly on a wiki page. If it is the first entry in a discussion, the discussion page is automatically created at this time if this is configured in the Configuration manager.

The discussion section can be disabled on the page-level by adding the MagicWord NODISCUSSION to the page in source editing mode.

Timeline



Timeline is a special page that provides an overview of all social conversations on the wiki.

By default, it is listed on the *Main navigation*. You can also access the page directly at Special: Timeline. On this page, users can sort and filter existing social entries or create new entries.

Creating new entries

To create a new entry, click on the "Plus" icon to add a new timeline entry:

- Blog entry: Blog is used for topics to be shared with other users on the wiki
- Microblog: Like a blog entry, but without titles. It should be used for a short entry, e.g., a quick announcement.
- Discussion topic: Adds a discussion entry to a particular wiki page.

Interacting with social entities

Every entry in the timeline is called a social entity. Depending on the type of social entity, the following interaction options exist:

• **Comments:** Number of comments related to the entity. Clicking on *Comments* opens all current comments and allows users to add a comment (if user has the necessary permissions).



- Recommend: Number of users that recommended the entity. Uers can add a recommendation by clicking on *Recommend*.
- **Linked articles:** Number of articles linked to this entity Clicking on *Linked articles* shows the list of linked articles.
- **Watch/Unwatched:** Shows if the user is currently watching the entity (the receives notifications when the entity is changed). Clicking on Watch or Unwatch changes the state of watching.
- **Resolved/Unresolved**: The status of the entity. Some entities, like discussions on a question can have a status attached to them, so that other users know if the question is answered.

Blog

Blog is a special page showing an overview of all blog entities available on the wiki. By default, it is listed on the *Main navigation*. You can also access the page directly at Special:Blog. Users can sort and filter the list entries by clicking on the icons above the list.

Learn how to include the blog on any wiki page.

Permissions

From BlueSpice version 3.2.7 the following roles have associated "social" permissions. Earlier versions have no option to limit the creation and editing of blog entries by using the role *commenter*.

Rechte/Rolle	commenter	editor	admin	maintenance- admin	Berechtigung
Create and edit blog entry		x	x	х	social-blog
Comment on blog entry	х	x	x	х	social-blog-comment
Create and edit microblog entry	x	x	x	x	social-microblog
Comment on microblog entry	x	x	x	х	social-microblog- comment
Create discussion entry	х	x	x	х	social-topics
Comment on discussion entry	х	x	x	х	social-topics-comment
Create and edit attachments	х	x	x	х	soical-stash

The comments function for blog, microblog and discussion entries can be deactivated in the LocalSettings-file on the server.

Deactivating the comments feature

The comment function for comments on blog, microblog and discussion entries can be deactivated in the LocalSettings file on the server.



```
$bsgSocialCanHaveChildrenBlacklist = [
    'blog', // disable comments on blog
    'topic', // diable comments on discussion topics
    'microblog' // disable comments on microblogs
];
```

Related info

- Blog
- Discussions and Attachments
- Reference:BlueSpiceSocial
- Technical Reference: BlueSpiceSocial

Technical Reference: BlueSpiceSocial

Technical Reference: BlueSpiceDiscovery

Social Wiki

Browse history interactively VisualWikitext

Revision as of 19:19, 18 March 2022 (view source)

Latest revision as of 10:39, 29 September 2022 (view source)



Margit Link-Rodrigue (talk | contribs)

No edit summary

Tag: Visual edit

Margit Link-Rodrigue (talk | contribs) No edit summary ← Older edit

Line 19:

The user profile shows the user's basic information (depending on the wiki setup) and the user's profile image.

Below the user info, the user's wiki activities are listed: Comments the user made, actions on pages, and in general the user's activity on the wiki. It also allows other users to leave comments on the user's profile page.[[File:Profile1a-en.png|thumb|User profile|alt=User profile|center|650x650px]]

==Attachments==

For every content page on the wiki, BlueSpiceSocial integrates an attachments section. This section shows the files that are related to the particular page. Users can add or remove files to and from this section by clicking on the "..." icon at the bottom of the section. Clicking on this icon links to "Special:Attachments/Page_name", which allows managing the files attached to a particular page.

Users can attach files that are already uploaded to the wiki by clicking on the "Plus" button and selecting a file. Or, users can upload new files to be attached by dropping files into the marked area or by clicking the same area to select the files to upload.

This page also shows the history of file attachments for the page.

Page attachments can be disabled in the Page by adding the [[Manual:MagicWords|MagicWord]] "<nowiki>__NOSTASH__</nowiki>" to the page in source editing mode.

[[File:Anhang-en.png|alt=Attachments on a wiki page|center|thumb|650x650px|Attachments on a wiki page]]

==Discussions==

Like page attachments, BlueSpiceSocial integrates a discussion section at the bottom of every wiki page. This section allows users to create comments directly on a wiki page without having to switch to the discussions page. If it is the first entry in a discussion, the discussion page is automatically created at this time.

The discussion section can be disabled in the Page by adding the [[Manual:MagicWords|MagicWord]] "<nowiki>_NODISCUSSION_</nowiki>" to the page in source editing mode.

==Timeline==

Line 67:

From BlueSpice version 3.2.7 the following roles have associated "social" permissions. Earlier versions have no option to limit the creation and editing of blog entries by using the role "commenter."

Line 19:

The user profile shows the user's basic information (depending on the wiki setup) and the user's profile image.

Below the user info, the user's wiki activities are listed: Comments the user made, actions on pages, and in general the user's activity on the wiki. It also allows other users to leave comments on the user's profile page.[[File:Profile1a-en.png|thumb|User profile|alt=User profile|center|650x650px]]

==Discussions==

BlueSpiceSocial integrates a discussion section at the bottom of every wiki page. This section allows users to create comments directly on a wiki page. If it is the first entry in a discussion, the discussion page is automatically created at this time **if this is configured in the [[Manual:Extension**/BlueSpiceConfigManager|Configuration manager]].

The discussion section can be disabled **on** the **page-level** by adding the [[Manual:MagicWords|MagicWord]] "<nowiki>_NODISCUSSION_</nowiki>" to the page in source editing mode.

==Timeline==

Line 55:

From BlueSpice version 3.2.7 the following roles have associated "social" permissions. Earlier versions have no option to limit the creation and editing of blog entries by using the role "commenter."



	{ class="contenttable-blue"		{ class="contenttable-blue <mark>" style="</mark> "
	!Rechte/Rolle		!Rechte/Rolle
	!commenter		!commenter
Lin	ne 136:	Lir	ne 124:
	 {{Box Links-en		 {{Box Links-en
	Topic1=[[Manual:Extension/BlueSpiceSocialBlog Blog]]		Topic1=[[Manual:Extension/BlueSpiceSocialBlog Blog]]
	Topic4=[[Manual:Extension/BlueSpiceSocialComments Socialcomments]		Topic4=[[Reference:BlueSpiceSocial]]
	Topic5=[[Manual:Extension/BlueSpiceSocialProfile User Profile]]		Topic5=
	Topic2=[[Manual:Extension/BlueSpiceSocialWikiPage Discussions and Attachments]]		Topic2=[[Manual:Extension/BlueSpiceSocialWikiPage Discussions and Attachments]]
	Topic6= <mark>[[Reference:BlueSpiceSocial]]</mark>		Topic6=
	}}		}}



Latest revision as of 10:39, 29 September 2022

BlueSpiceSocial is a set of extensions that add social features around a wiki page. It allows users to quickly communicate on the wiki and to express their opinion on pages.

Contents	
1 Scope	28
2 User profile	28
3 Discussions	29
4 Timeline	29
4.1 Creating new entries	29
4.2 Interacting with social entities	29
5 Blog	30
6 Permissions	30
7 Deactivating the comments feature	30
8 Related info	



Scope

BlueSpice Social contains the following functionality:


- User profile: Provides the page User:<username>.
- Attachments: Connects uploaded files to wiki pages.
- Discussions: Enables discussions with comments created on wiki pages. Discussion entries can be marked as "closed".
- Activities: Automatically creates pages in the *SocialEntity* namespace to track page edits and creations.
- Blog: Provides the special page Special:Blog. A blog view can also be embedded into individual wiki pages.
- Microblog: Similar to blog entries, but without a headline.
- **Timeline:** A chronological list of all social entities. The timeline filter can be used for displaying social entities on wiki pages.

User profile

Every user has a profile that is displayed on the page *User:*<*username*>. Users can access their user profile by clicking on *Profile* in the user menu (located in the header bar).

The user profile shows the user's basic information (depending on the wiki setup) and the user's profile image.

Below the user info, the user's wiki activities are listed: Comments the user made, actions on pages, and in general the user's activity on the wiki. It also allows other users to leave comments on the user's profile page.





User profile

Discussions

BlueSpiceSocial integrates a discussion section at the bottom of every wiki page. This section allows users to create comments directly on a wiki page. If it is the first entry in a discussion, the discussion page is automatically created at this time if this is configured in the Configuration manager.

The discussion section can be disabled on the page-level by adding the MagicWord NODISCUSSION to the page in source editing mode.

Timeline



Timeline is a special page that provides an overview of all social conversations on the wiki.

By default, it is listed on the *Main navigation*. You can also access the page directly at Special: Timeline. On this page, users can sort and filter existing social entries or create new entries.

Creating new entries

To create a new entry, click on the "Plus" icon to add a new timeline entry:

- Blog entry: Blog is used for topics to be shared with other users on the wiki
- Microblog: Like a blog entry, but without titles. It should be used for a short entry, e.g., a quick announcement.
- Discussion topic: Adds a discussion entry to a particular wiki page.

Interacting with social entities

Every entry in the timeline is called a social entity. Depending on the type of social entity, the following interaction options exist:

• **Comments:** Number of comments related to the entity. Clicking on *Comments* opens all current comments and allows users to add a comment (if user has the necessary permissions).



- Recommend: Number of users that recommended the entity. Uers can add a recommendation by clicking on *Recommend*.
- **Linked articles:** Number of articles linked to this entity Clicking on *Linked articles* shows the list of linked articles.
- **Watch/Unwatched:** Shows if the user is currently watching the entity (the receives notifications when the entity is changed). Clicking on Watch or Unwatch changes the state of watching.
- **Resolved/Unresolved**: The status of the entity. Some entities, like discussions on a question can have a status attached to them, so that other users know if the question is answered.

Blog

Blog is a special page showing an overview of all blog entities available on the wiki. By default, it is listed on the *Main navigation*. You can also access the page directly at Special:Blog. Users can sort and filter the list entries by clicking on the icons above the list.

Learn how to include the blog on any wiki page.

Permissions

From BlueSpice version 3.2.7 the following roles have associated "social" permissions. Earlier versions have no option to limit the creation and editing of blog entries by using the role *commenter*.

Rechte/Rolle	commenter	editor	admin	maintenance- admin	Berechtigung
Create and edit blog entry		x	x	х	social-blog
Comment on blog entry	х	x	x	х	social-blog-comment
Create and edit microblog entry	x	x	x	х	social-microblog
Comment on microblog entry	x	x	x	х	social-microblog- comment
Create discussion entry	х	x	x	х	social-topics
Comment on discussion entry	х	x	x	х	social-topics-comment
Create and edit attachments	х	x	x	х	soical-stash

The comments function for blog, microblog and discussion entries can be deactivated in the LocalSettings-file on the server.

Deactivating the comments feature

The comment function for comments on blog, microblog and discussion entries can be deactivated in the LocalSettings file on the server.



```
$bsgSocialCanHaveChildrenBlacklist = [
    'blog', // disable comments on blog
    'topic', // diable comments on discussion topics
    'microblog' // disable comments on microblogs
];
```

Related info

- Blog
- Discussions and Attachments
- Reference:BlueSpiceSocial



Technical Reference: BlueSpiceSocial

Manual:Extension/BlueSpiceSocial: Difference between revisions

Browse history interactively VisualWikitext

Revision as of 19:19, 18 March 2022 (view source)

Margit Link-Rodrigue (talk | contribs)

No edit summary

← Older edit

Latest revision as of 10:39, 29 September 2022 (view source)

Margit Link-Rodrigue (talk | contribs)

No edit summary

Tag: Visual edit

Line 19:

The user profile shows the user's basic information (depending on the wiki setup) and the user's profile image.

Line 19:

The user profile shows the user's basic information (depending on the wiki setup) and the user's profile image.



Below the user info, the user's wiki activities are listed: Comments the user made, actions on pages, and in general the user's activity on the wiki. It also allows other users to leave comments on the user's profile page.[[File:Profile1a-en.png|thumb|User profile|alt=User profile|center|650x650px]]

Below the user info, the user's wiki activities are listed: Comments the user made, actions on pages, and in general the user's activity on the wiki. It also allows other users to leave comments on the user's profile page.[[File:Profile1a-en.png|thumb|User profile|alt=User profile|center|650x650px]]

==Attachments==

For every content page on the wiki, BlueSpiceSocial integrates an attachments section. This section shows the files that are related to the particular page. Users can add or remove files to and from this section by clicking on the "..." icon at the bottom of the section. Clicking on this icon links to "Special:Attachments/Page_name", which allows managing the files attached to a particular page.

Users can attach files that are already uploaded to the wiki by clicking on the "Plus" button and selecting a file. Or, users can upload new files to be attached by dropping files into the marked area or by clicking the same area to select the files to upload.

This page also shows the history of file attachments for the page.

Page attachments can be disabled in the Page by adding the [[Manual:MagicWords|MagicWord]] "<nowiki>__NOSTASH__</nowiki>" to the page in source editing mode.

[[File:Anhang-en.png|alt=Attachments on a wiki page|center|thumb|650x650px|Attachments on a wiki page]]

==Discussions==

Like page attachments, BlueSpiceSocial integrates a discussion section at the bottom of every wiki page. This section allows users to create comments directly on a wiki page without having to switch to the discussions page. If it is the first entry in a discussion, the discussion page is automatically created at this time.

The discussion section can be disabled **in** the **Page** by adding the [[Manual:MagicWords|MagicWord]] "<nowiki>_NODISCUSSION_</nowiki>" to the page in source editing mode.

==Timeline==

Line 67:

From BlueSpice version 3.2.7 the following roles have associated "social" permissions. Earlier versions have no option to limit the creation and editing of blog entries by using the role "commenter."

{| class="contenttable-blue"

!Rechte/Rolle

!commenter

==Discussions==

BlueSpiceSocial integrates a discussion section at the bottom of every wiki page. This section allows users to create comments directly on a wiki page. If it is the first entry in a discussion, the discussion page is automatically created at this time **if this is configured in the [[Manual:Extension**/BlueSpiceConfigManager|Configuration manager]].

The discussion section can be disabled **on** the **page-level** by adding the [[Manual:MagicWords|MagicWord]] "<nowiki>_NODISCUSSION__</nowiki>" to the page in source editing mode.

==Timeline==

Line 55:

From BlueSpice version 3.2.7 the following roles have associated "social" permissions. Earlier versions have no option to limit the creation and editing of blog entries by using the role "commenter."

{| class="contenttable-blue" style=""

!Rechte/Rolle

!commenter

Line 136: Line 124:



 {{Box Links-en	 <{Box Links-en
Topic1=[[Manual:Extension/BlueSpiceSocialBlog Blog]]	Topic1=[[Manual:Extension/BlueSpiceSocialBlog Blog]]
Topic4=[[Manual:Extension/BlueSpiceSocialComments Social comments]	Topic4=[[Reference : BlueSpiceSocial]]
Topic5=[[Manual:Extension/BlueSpiceSocialProfile User Profile]	Topic5=
Topic2=[[Manual:Extension/BlueSpiceSocialWikiPage Discussions and Attachments]]	Topic2=[[Manual:Extension/BlueSpiceSocialWikiPage Discussions and Attachments]]
Topic6= <mark>[[Reference:BlueSpiceSocial]]</mark>	Topic6=
33) }



Latest revision as of 10:39, 29 September 2022

BlueSpiceSocial is a set of extensions that add social features around a wiki page. It allows users to quickly communicate on the wiki and to express their opinion on pages.

Contents	
1 Scope	35
2 User profile	35
3 Discussions	36
4 Timeline	36
4.1 Creating new entries	36
4.2 Interacting with social entities	36
5 Blog	
6 Permissions	37
7 Deactivating the comments feature	37
8 Related info	38



Scope

BlueSpice Social contains the following functionality:


- User profile: Provides the page User: <username>.
- Attachments: Connects uploaded files to wiki pages.
- Discussions: Enables discussions with comments created on wiki pages. Discussion entries can be marked as "closed".
- Activities: Automatically creates pages in the *SocialEntity* namespace to track page edits and creations.
- Blog: Provides the special page Special:Blog. A blog view can also be embedded into individual wiki pages.
- Microblog: Similar to blog entries, but without a headline.
- **Timeline:** A chronological list of all social entities. The timeline filter can be used for displaying social entities on wiki pages.

User profile

Every user has a profile that is displayed on the page *User:*<*username*>. Users can access their user profile by clicking on *Profile* in the user menu (located in the header bar).

The user profile shows the user's basic information (depending on the wiki setup) and the user's profile image.

Below the user info, the user's wiki activities are listed: Comments the user made, actions on pages, and in general the user's activity on the wiki. It also allows other users to leave comments on the user's profile page.





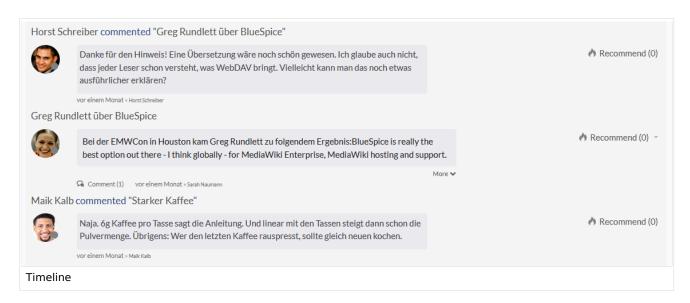
User profile

Discussions

BlueSpiceSocial integrates a discussion section at the bottom of every wiki page. This section allows users to create comments directly on a wiki page. If it is the first entry in a discussion, the discussion page is automatically created at this time if this is configured in the Configuration manager.

The discussion section can be disabled on the page-level by adding the MagicWord NODISCUSSION to the page in source editing mode.

Timeline



Timeline is a special page that provides an overview of all social conversations on the wiki.

By default, it is listed on the *Main navigation*. You can also access the page directly at Special: Timeline. On this page, users can sort and filter existing social entries or create new entries.

Creating new entries

To create a new entry, click on the "Plus" icon to add a new timeline entry:

- Blog entry: Blog is used for topics to be shared with other users on the wiki
- Microblog: Like a blog entry, but without titles. It should be used for a short entry, e.g., a quick announcement.
- Discussion topic: Adds a discussion entry to a particular wiki page.

Interacting with social entities

Every entry in the timeline is called a social entity. Depending on the type of social entity, the following interaction options exist:

• **Comments:** Number of comments related to the entity. Clicking on *Comments* opens all current comments and allows users to add a comment (if user has the necessary permissions).



- Recommend: Number of users that recommended the entity. Uers can add a recommendation by clicking on *Recommend*.
- **Linked articles:** Number of articles linked to this entity Clicking on *Linked articles* shows the list of linked articles.
- **Watch/Unwatched:** Shows if the user is currently watching the entity (the receives notifications when the entity is changed). Clicking on Watch or Unwatch changes the state of watching.
- **Resolved/Unresolved**: The status of the entity. Some entities, like discussions on a question can have a status attached to them, so that other users know if the question is answered.

Blog

Blog is a special page showing an overview of all blog entities available on the wiki. By default, it is listed on the *Main navigation*. You can also access the page directly at Special:Blog. Users can sort and filter the list entries by clicking on the icons above the list.

Learn how to include the blog on any wiki page.

Permissions

From BlueSpice version 3.2.7 the following roles have associated "social" permissions. Earlier versions have no option to limit the creation and editing of blog entries by using the role *commenter*.

Rechte/Rolle	commenter	editor	admin	maintenance- admin	Berechtigung
Create and edit blog entry		x	x	х	social-blog
Comment on blog entry	х	x	x	х	social-blog-comment
Create and edit microblog entry	x	x	x	x	social-microblog
Comment on microblog entry	x	x	x	х	social-microblog- comment
Create discussion entry	х	x	x	х	social-topics
Comment on discussion entry	х	x	x	х	social-topics-comment
Create and edit attachments	х	x	x	х	soical-stash

The comments function for blog, microblog and discussion entries can be deactivated in the LocalSettings-file on the server.

Deactivating the comments feature

The comment function for comments on blog, microblog and discussion entries can be deactivated in the LocalSettings file on the server.



```
$bsgSocialCanHaveChildrenBlacklist = [
    'blog', // disable comments on blog
    'topic', // diable comments on discussion topics
    'microblog' // disable comments on microblogs
];
```

Related info

- Blog
- Discussions and Attachments
- Reference:BlueSpiceSocial
- Technical Reference: BlueSpiceSocial

Technical Reference: BlueSpiceSocial

Technical Reference: BlueSpiceDiscovery

Technical Reference: BlueSpiceConfigManager





Technical Reference: BlueSpiceSocialBlog



Technical Reference: BlueSpiceSocialBlog

Manual: Extension/BlueSpiceSocial: Difference between revisions

Browse history interactively VisualWikitext

Revision as of 19:19, 18 March 2022 (view source)

Margit Link-Rodrigue (talk | contribs) No edit summary ← Older edit

Latest revision as of 10:39, 29 September 2022 (view source)

Margit Link-Rodrigue (talk | contribs) No edit summary Tag: Visual edit

Line 19:

The user profile shows the user's basic information (depending on the wiki setup) and the user's profile image.

Below the user info, the user's wiki activities are listed: Comments the user made, actions on pages, and in general the user's activity on the wiki. It also allows other users to leave comments on the user's profile page.[[File:Profile1a-en.png|thumb|User profile|alt=User profile|center|650x650px]]

==Attachments==

For every content page on the wiki, BlueSpiceSocial integrates an attachments section. This section shows the files that are related to the particular page. Users can add or remove files to and from this section by clicking on the "..." icon at the bottom of the section. Clicking on this icon links to "Special:Attachments/Page_name", which allows managing the files attached to a particular page.

Line 19:

The user profile shows the user's basic information (depending on the wiki setup) and the user's profile image.

Below the user info, the user's wiki activities are listed: Comments the user made, actions on pages, and in general the user's activity on the wiki. It also allows other users to leave comments on the user's profile page.[[File:Profile1a-en.png|thumb|User profile|alt=User profile|center|650x650px]]





Users can attach files that are already uploaded to the wiki by clicking on the "Plus" button and selecting a file. Or, users can upload new files to be attached by dropping files into the marked area or by clicking the same area to select the files to upload.

This page also shows the history of file attachments for the page.

Page attachments can be disabled in the Page by adding the [[Manual:MagicWords|MagicWord]] "<nowiki>__NOSTASH__</nowiki>" to the page in source editing mode.

[[File:Anhang-en.png|alt=Attachments on a wiki page|center|thumb|650x650px|Attachments on a wiki page]]

==Discussions==

Like page attachments, BlueSpiceSocial integrates a discussion section at the bottom of every wiki page. This section allows users to create comments directly on a wiki page without having to switch to the discussions page. If it is the first entry in a discussion, the discussion page is automatically created at this time.

The discussion section can be disabled **in** the **Page** by adding the [[Manual:MagicWords|MagicWord]] "<nowiki>_NODISCUSSION__</nowiki>" to the page in source editing mode.

==Timeline==

Line 67:

From BlueSpice version 3.2.7 the following roles have associated "social" permissions. Earlier versions have no option to limit the creation and editing of blog entries by using the role "commenter."

{| class="contenttable-blue"

!Rechte/Rolle

!commenter

Line 136:

{{Box Links-en

 $|Topic1 = \hbox{\tt [[Manual:Extension/BlueSpiceSocialBlog|Blog]]}$

|Topic4=[[Manual:Extension/BlueSpiceSocialComments|Socialcomments]

|Topic5=[[Manual:Extension/BlueSpiceSocialProfile|User | Profile]

|Topic2=[[Manual:Extension/BlueSpiceSocialWikiPage|Discussions and Attachments]]

|Topic6=[[Reference:BlueSpiceSocial]]

}}

==Discussions==

BlueSpiceSocial integrates a discussion section at the bottom of every wiki page. This section allows users to create comments directly on a wiki page. If it is the first entry in a discussion, the discussion page is automatically created at this time **if this is configured in the [[Manual:Extension**/BlueSpiceConfigManager|Configuration manager]].

The discussion section can be disabled **on** the **page-level** by adding the [[Manual:MagicWords|MagicWord]] "<nowiki>_NODISCUSSION__</nowiki>" to the page in source editing mode.

==Timeline==

Line 55:

From BlueSpice version 3.2.7 the following roles have associated "social" permissions. Earlier versions have no option to limit the creation and editing of blog entries by using the role "commenter."

{| class="contenttable-blue" style=""

!Rechte/Rolle

!commenter

Line 124:

{{Box Links-en

 $|Topic1 = \hbox{\tt [[Manual:Extension/BlueSpiceSocialBlog|Blog]]}$

 $|\mathsf{Topic4}{=}[[\textbf{Reference}{:}\textbf{BlueSpiceSocial}]]$

|Topic5=

 $\label{lem:condition} $$ [Topic2 = [[Manual: Extension/BlueSpiceSocialWikiPage|Discussions and Attachments]] $$$

|Topic6=

}}





Latest revision as of 10:39, 29 September 2022

BlueSpiceSocial is a set of extensions that add social features around a wiki page. It allows users to quickly communicate on the wiki and to express their opinion on pages.

Contents	
1 Scope	43
2 User profile	43
3 Discussions	44
4 Timeline	44
4.1 Creating new entries	44
4.2 Interacting with social entities	44
5 Blog	
6 Permissions	45
7 Deactivating the comments feature	45
8 Related info	46



Scope

BlueSpice Social contains the following functionality:

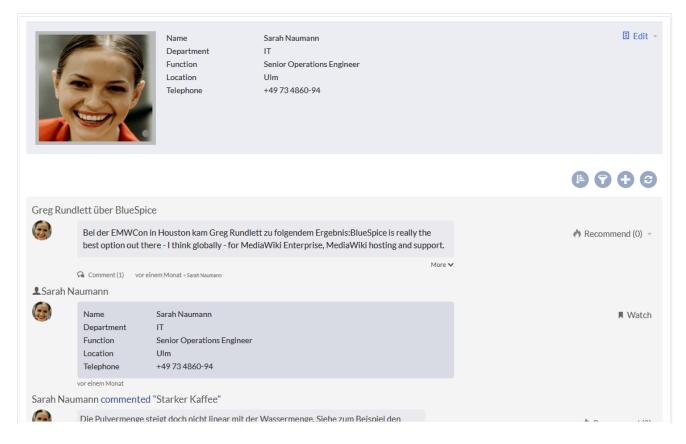
- User profile: Provides the page User:<username>.
- Attachments: Connects uploaded files to wiki pages.
- Discussions: Enables discussions with comments created on wiki pages. Discussion entries can be marked as "closed".
- Activities: Automatically creates pages in the *SocialEntity* namespace to track page edits and creations.
- Blog: Provides the special page Special:Blog. A blog view can also be embedded into individual wiking pages.
- Microblog: Similar to blog entries, but without a headline.
- **Timeline:** A chronological list of all social entities. The timeline filter can be used for displaying social entities on wiki pages.

User profile

Every user has a profile that is displayed on the page *User:* < *username* >. Users can access their user profile by clicking on *Profile* in the user menu (located in the header bar).

The user profile shows the user's basic information (depending on the wiki setup) and the user's profile image.

Below the user info, the user's wiki activities are listed: Comments the user made, actions on pages, and in general the user's activity on the wiki. It also allows other users to leave comments on the user's profile page.





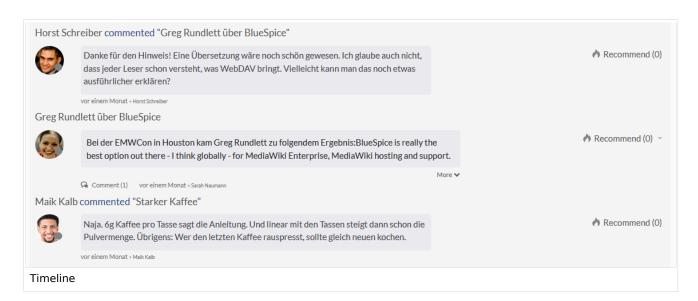
User profile

Discussions

BlueSpiceSocial integrates a discussion section at the bottom of every wiki page. This section allows users to create comments directly on a wiki page. If it is the first entry in a discussion, the discussion page is automatically created at this time if this is configured in the Configuration manager.

The discussion section can be disabled on the page-level by adding the MagicWord NODISCUSSION to the page in source editing mode.

Timeline



Timeline is a special page that provides an overview of all social conversations on the wiki.

By default, it is listed on the *Main navigation*. You can also access the page directly at Special: Timeline. On this page, users can sort and filter existing social entries or create new entries.

Creating new entries

To create a new entry, click on the "Plus" icon to add a new timeline entry:

- Blog entry: Blog is used for topics to be shared with other users on the wiki
- Microblog: Like a blog entry, but without titles. It should be used for a short entry, e.g., a quick announcement.
- Discussion topic: Adds a discussion entry to a particular wiki page.

Interacting with social entities

Every entry in the timeline is called a social entity. Depending on the type of social entity, the following interaction options exist:

• **Comments:** Number of comments related to the entity. Clicking on *Comments* opens all current comments and allows users to add a comment (if user has the necessary permissions).



- Recommend: Number of users that recommended the entity. Uers can add a recommendation by clicking on *Recommend*.
- **Linked articles:** Number of articles linked to this entity Clicking on *Linked articles* shows the list of linked articles.
- **Watch/Unwatched:** Shows if the user is currently watching the entity (the receives notifications when the entity is changed). Clicking on Watch or Unwatch changes the state of watching.
- **Resolved/Unresolved**: The status of the entity. Some entities, like discussions on a question can have a status attached to them, so that other users know if the question is answered.

Blog

Blog is a special page showing an overview of all blog entities available on the wiki. By default, it is listed on the *Main navigation*. You can also access the page directly at Special:Blog. Users can sort and filter the list entries by clicking on the icons above the list.

Learn how to include the blog on any wiki page.

Permissions

From BlueSpice version 3.2.7 the following roles have associated "social" permissions. Earlier versions have no option to limit the creation and editing of blog entries by using the role *commenter*.

Rechte/Rolle	commenter	editor	admin	maintenance- admin	Berechtigung
Create and edit blog entry		x	x	х	social-blog
Comment on blog entry	х	x	x	х	social-blog-comment
Create and edit microblog entry	x	x	x	x	social-microblog
Comment on microblog entry	x	x	x	х	social-microblog- comment
Create discussion entry	x	x	x	х	social-topics
Comment on discussion entry	x	x	x	х	social-topics-comment
Create and edit attachments	x	x	x	х	soical-stash

The comments function for blog, microblog and discussion entries can be deactivated in the LocalSettings-file on the server.

Deactivating the comments feature

The comment function for comments on blog, microblog and discussion entries can be deactivated in the LocalSettings file on the server.



```
$bsgSocialCanHaveChildrenBlacklist = [
     'blog', // disable comments on blog
     'topic', // diable comments on discussion topics
     'microblog' // disable comments on microblogs
];
```

Related info

- Blog
- Discussions and Attachments
- Reference:BlueSpiceSocial
- Technical Reference: BlueSpiceSocial

Technical Reference: BlueSpiceSocial

Technical Reference: BlueSpiceDiscovery

Technical Reference: BlueSpiceConfigManager





Technical Reference: BlueSpiceSocialBlog

Technical Reference: BlueSpiceSocialWikiPage

Magic words

Browse history interactively VisualWikitext

Revision as of 19:19, 18 March 2022 (view source)

Margit Link-Rodrigue (talk | contribs) No edit summary

← Older edit

Latest revision as of 10:39, 29 September 2022 (view source)

Margit Link-Rodrigue (talk | contribs) No edit summary Tag: Visual edit

Line 19:

The user profile shows the user's basic information (depending on the wiki setup) and the user's profile image.

Below the user info, the user's wiki activities are listed: Comments the user made, actions on pages, and in general the user's activity on the wiki. It also allows other users to leave comments on the user's profile page.[[File:Profile1a-en.png|thumb|User profile|alt=User profile|center|650x650px]]

==Attachments==

Line 19:

The user profile shows the user's basic information (depending on the wiki setup) and the user's profile image.

Below the user info, the user's wiki activities are listed: Comments the user made, actions on pages, and in general the user's activity on the wiki. It also allows other users to leave comments on the user's profile page.[[File:Profile1a-en.png|thumb|User profile|alt=User profile|center|650x650px]]





For every content page on the wiki, BlueSpiceSocial integrates an attachments section. This section shows the files that are related to the particular page. Users can add or remove files to and from this section by clicking on the "..." icon at the bottom of the section. Clicking on this icon links to "Special:Attachments/Page_name", which allows managing the files attached to a particular page.

Users can attach files that are already uploaded to the wiki by clicking on the "Plus" button and selecting a file. Or, users can upload new files to be attached by dropping files into the marked area or by clicking the same area to select the files to upload.

This page also shows the history of file attachments for the page.

Page attachments can be disabled in the Page by adding the [[Manual:MagicWords|MagicWord]] "<nowiki>__NOSTASH__</nowiki>" to the page in source editing mode.

[[File:Anhang-en.png|alt=Attachments on a wiki page|center|thumb|650x650px|Attachments on a wiki page]]

==Discussions==

Like page attachments, BlueSpiceSocial integrates a discussion section at the bottom of every wiki page. This section allows users to create comments directly on a wiki page without having to switch to the discussions page. If it is the first entry in a discussion, the discussion page is automatically created at this time.

The discussion section can be disabled **in** the **Page** by adding the [[Manual:MagicWords|MagicWord]] "<nowiki>_NODISCUSSION_</nowiki>" to the page in source editing mode.

==Timeline==

Line 67:

From BlueSpice version 3.2.7 the following roles have associated "social" permissions. Earlier versions have no option to limit the creation and editing of blog entries by using the role "commenter."

{| class="contenttable-blue"

!Rechte/Rolle

!commenter

Line 136:

{{Box Links-en

|Topic1=[[Manual:Extension/BlueSpiceSocialBlog|Blog]]

|Topic4=[[Manual:Extension/BlueSpiceSocialComments|Social comments]]

|Topic5=[[Manual:Extension/BlueSpiceSocialProfile|User | Profile] ==Discussions==

BlueSpiceSocial integrates a discussion section at the bottom of every wiki page. This section allows users to create comments directly on a wiki page. If it is the first entry in a discussion, the discussion page is automatically created at this time **if this is configured in the [[Manual:Extension**/BlueSpiceConfigManager|Configuration manager]].

The discussion section can be disabled **on** the **page-level** by adding the [[Manual:MagicWords|MagicWord]] "<nowiki>_NODISCUSSION__</nowiki>" to the page in source editing mode.

==Timeline==

Line 55:

From BlueSpice version 3.2.7 the following roles have associated "social" permissions. Earlier versions have no option to limit the creation and editing of blog entries by using the role "commenter."

{| class="contenttable-blue" style=""

!Rechte/Rolle

!commenter

Line 124:

{{Box Links-en

|Topic1=[[Manual:Extension/BlueSpiceSocialBlog|Blog]]

|Topic4=[[Reference:BlueSpiceSocial]]

|Topic5=



Reference:BlueSpiceReadConfirmation

Topic2=[[Manual:Extension/BlueSpiceSocialWikiPage Discussions and Attachments]]	Topic2=[[Manual:Extension/BlueSpiceSocialWikiPage Discussions and Attachments]]
Topic6= <mark>[[Reference:BlueSpiceSocial]]</mark>	Topic6=
}}	1)



Latest revision as of 10:39, 29 September 2022

BlueSpiceSocial is a set of extensions that add social features around a wiki page. It allows users to quickly communicate on the wiki and to express their opinion on pages.

Contents	
1 Scope	51
2 User profile	51
3 Discussions	52
4 Timeline	52
4.1 Creating new entries	52
4.2 Interacting with social entities	52
5 Blog	
6 Permissions	
7 Deactivating the comments feature	53
8 Related info	54



Scope

BlueSpice Social contains the following functionality:


- **User profile:** Provides the page *User:<username>.*
- Attachments: Connects uploaded files to wiki pages.
- Discussions: Enables discussions with comments created on wiki pages. Discussion entries can be marked as "closed".
- Activities: Automatically creates pages in the *SocialEntity* namespace to track page edits and creations.
- Blog: Provides the special page Special:Blog. A blog view can also be embedded into individual wiki pages.
- Microblog: Similar to blog entries, but without a headline.
- **Timeline:** A chronological list of all social entities. The timeline filter can be used for displaying social entities on wiki pages.

User profile

Every user has a profile that is displayed on the page *User:*<*username*>. Users can access their user profile by clicking on *Profile* in the user menu (located in the header bar).

The user profile shows the user's basic information (depending on the wiki setup) and the user's profile image.

Below the user info, the user's wiki activities are listed: Comments the user made, actions on pages, and in general the user's activity on the wiki. It also allows other users to leave comments on the user's profile page.






User profile

Discussions

BlueSpiceSocial integrates a discussion section at the bottom of every wiki page. This section allows users to create comments directly on a wiki page. If it is the first entry in a discussion, the discussion page is automatically created at this time if this is configured in the Configuration manager.

The discussion section can be disabled on the page-level by adding the MagicWord NODISCUSSION to the page in source editing mode.

Timeline



Timeline is a special page that provides an overview of all social conversations on the wiki.

By default, it is listed on the *Main navigation*. You can also access the page directly at Special: Timeline. On this page, users can sort and filter existing social entries or create new entries.

Creating new entries

To create a new entry, click on the "Plus" icon to add a new timeline entry:

- Blog entry: Blog is used for topics to be shared with other users on the wiki
- Microblog: Like a blog entry, but without titles. It should be used for a short entry, e.g., a quick announcement.
- Discussion topic: Adds a discussion entry to a particular wiki page.

Interacting with social entities

Every entry in the timeline is called a social entity. Depending on the type of social entity, the following interaction options exist:

• **Comments:** Number of comments related to the entity. Clicking on *Comments* opens all current comments and allows users to add a comment (if user has the necessary permissions).



- Recommend: Number of users that recommended the entity. Uers can add a recommendation by clicking on *Recommend*.
- **Linked articles:** Number of articles linked to this entity Clicking on *Linked articles* shows the list of linked articles.
- **Watch/Unwatched:** Shows if the user is currently watching the entity (the receives notifications when the entity is changed). Clicking on Watch or Unwatch changes the state of watching.
- **Resolved/Unresolved**: The status of the entity. Some entities, like discussions on a question can have a status attached to them, so that other users know if the question is answered.

Blog

Blog is a special page showing an overview of all blog entities available on the wiki. By default, it is listed on the *Main navigation*. You can also access the page directly at Special:Blog. Users can sort and filter the list entries by clicking on the icons above the list.

Learn how to include the blog on any wiki page.

Permissions

From BlueSpice version 3.2.7 the following roles have associated "social" permissions. Earlier versions have no option to limit the creation and editing of blog entries by using the role *commenter*.

Rechte/Rolle	commenter	editor	admin	maintenance- admin	Berechtigung
Create and edit blog entry		x	x	х	social-blog
Comment on blog entry	х	x	x	х	social-blog-comment
Create and edit microblog entry	x	x	x	x	social-microblog
Comment on microblog entry	x	x	x	х	social-microblog- comment
Create discussion entry	x	x	x	х	social-topics
Comment on discussion entry	х	x	x	х	social-topics-comment
Create and edit attachments	х	x	x	х	soical-stash

The comments function for blog, microblog and discussion entries can be deactivated in the LocalSettings-file on the server.

Deactivating the comments feature

The comment function for comments on blog, microblog and discussion entries can be deactivated in the LocalSettings file on the server.



```
$bsgSocialCanHaveChildrenBlacklist = [
     'blog', // disable comments on blog
     'topic', // diable comments on discussion topics
     'microblog' // disable comments on microblogs
];
```

Related info

- Blog
- Discussions and Attachments
- Reference:BlueSpiceSocial
- Technical Reference: BlueSpiceSocial

Technical Reference: BlueSpiceSocial

Technical Reference: BlueSpiceDiscovery

Technical Reference: BlueSpiceConfigManager



Manual:Extension/BlueSpiceSocial: Difference between revisions

Browse history interactively VisualWikitext

Revision as of 19:19, 18 March 2022 (view source)

Margit Link-Rodrigue (talk | contribs)

No edit summary

 \leftarrow Older edit

Latest revision as of 10:39, 29 September 2022 (view source)

Margit Link-Rodrigue (talk | contribs)

No edit summary

Tag: Visual edit

Line 19:

The user profile shows the user's basic information (depending on the wiki setup) and the user's profile image.

Below the user info, the user's wiki activities are listed: Comments the user made, actions on pages, and in general the user's activity on the wiki. It also allows other users to leave comments on the user's profile page.[[File:Profile1a-en.png|thumb|User profile|alt=User profile|center|650x650px]]

==Attachments==

For every content page on the wiki, BlueSpiceSocial integrates an attachments section. This section shows the files that are related to the particular page. Users can add or remove files to and from this section by clicking on the "..." icon at the bottom of the section. Clicking on this icon links to "Special:Attachments/Page_name", which allows managing the files attached to a particular page.

Users can attach files that are already uploaded to the wiki by clicking on the "Plus" button and selecting a file. Or, users can upload new files to be attached by dropping files into the marked area or by clicking the same area to select the files to upload.

This page also shows the history of file attachments for the page.

Page attachments can be disabled in the Page by adding the [[Manual:MagicWords|MagicWord]] "<nowiki>__NOSTASH__</nowiki>" to the page in source editing mode.

[[File:Anhang-en.png|alt=Attachments on a wiki page|center|thumb|650x650px|Attachments on a wiki page]]

==Discussions==

Line 19:

The user profile shows the user's basic information (depending on the wiki setup) and the user's profile image.

Below the user info, the user's wiki activities are listed: Comments the user made, actions on pages, and in general the user's activity on the wiki. It also allows other users to leave comments on the user's profile page.[[File:Profile1a-en.png|thumb|User profile|alt=User profile|center|650x650px]]

==Discussions==



Reference:BlueSpiceReadConfirmation

Like page attachments, BlueSpiceSocial integrates a discussion section at the bottom of every wiki page. This section allows users to create comments directly on a wiki page without having to switch to the discussions page. If it is the first entry in a discussion, the discussion page is automatically created at this time.

BlueSpiceSocial integrates a discussion section at the bottom of every wiki page. This section allows users to create comments directly on a wiki page. If it is the first entry in a discussion, the discussion page is automatically created at this time **if this is configured in the [[Manual:Extension**/BlueSpiceConfigManager|Configuration manager]].

The discussion section can be disabled in the Page by adding the [[Manual:MagicWords|MagicWord]] "<nowiki>__NODISCUSSION__</nowiki>" to the page in source editing mode.

The discussion section can be disabled **on** the **page-level** by adding the [[Manual:MagicWords|MagicWord]] "<nowiki>_NODISCUSSION_</nowiki>" to the page in source editing mode.

==Timeline==

==Timeline==

Line 67:

From BlueSpice version 3.2.7 the following roles have associated "social" permissions. Earlier versions have no option to limit the creation and editing of blog entries by using the role "commenter."

{| class="contenttable-blue"

!Rechte/Rolle

!commenter

Line 55:

From BlueSpice version 3.2.7 the following roles have associated "social" permissions. Earlier versions have no option to limit the creation and editing of blog entries by using the role "commenter."

{| class="contenttable-blue" style=""

!Rechte/Rolle

!commenter

Line 136:

{{Box Links-en

 $|Topic1 = \hbox{\tt [[Manual:Extension/BlueSpiceSocialBlog|Blog]]}$

[Topic4=[[Manual:Extension/BlueSpiceSocialComments|Social comments]]

|Topic5=[[Manual:Extension/BlueSpiceSocialProfile|User Profile]]

 $\label{local_prop_local} $$ [Iopic2=[[Manual:Extension/BlueSpiceSocialWikiPage|Discussions and Attachments]] $$$

|Topic6=[[Reference:BlueSpiceSocial]]

}}

Line 124:

{{Box Links-en

|Topic1=[[Manual:Extension/BlueSpiceSocialBlog|Blog]]

|Topic4=[[Reference:BlueSpiceSocial]]

|Topic5=

|Topic2=[[Manual:Extension/BlueSpiceSocialWikiPage|Discussions and Attachments]]

|Topic6=

}}



Latest revision as of 10:39, 29 September 2022

BlueSpiceSocial is a set of extensions that add social features around a wiki page. It allows users to quickly communicate on the wiki and to express their opinion on pages.

Contents	
1 Scope	58
2 User profile	58
3 Discussions	59
4 Timeline	59
4.1 Creating new entries	59
4.2 Interacting with social entities	59
5 Blog	
6 Permissions	60
7 Deactivating the comments feature	60
8 Related info	61



Scope

BlueSpice Social contains the following functionality:


- User profile: Provides the page User: <username>.
- Attachments: Connects uploaded files to wiki pages.
- Discussions: Enables discussions with comments created on wiki pages. Discussion entries can be marked as "closed".
- Activities: Automatically creates pages in the *SocialEntity* namespace to track page edits and creations.
- Blog: Provides the special page Special:Blog. A blog view can also be embedded into individual wiki pages.
- Microblog: Similar to blog entries, but without a headline.
- **Timeline:** A chronological list of all social entities. The timeline filter can be used for displaying social entities on wiki pages.

User profile

Every user has a profile that is displayed on the page *User:*<*username*>. Users can access their user profile by clicking on *Profile* in the user menu (located in the header bar).

The user profile shows the user's basic information (depending on the wiki setup) and the user's profile image.

Below the user info, the user's wiki activities are listed: Comments the user made, actions on pages, and in general the user's activity on the wiki. It also allows other users to leave comments on the user's profile page.






User profile

Discussions

BlueSpiceSocial integrates a discussion section at the bottom of every wiki page. This section allows users to create comments directly on a wiki page. If it is the first entry in a discussion, the discussion page is automatically created at this time if this is configured in the Configuration manager.

The discussion section can be disabled on the page-level by adding the MagicWord NODISCUSSION to the page in source editing mode.

Timeline



Timeline is a special page that provides an overview of all social conversations on the wiki.

By default, it is listed on the *Main navigation*. You can also access the page directly at Special: Timeline. On this page, users can sort and filter existing social entries or create new entries.

Creating new entries

To create a new entry, click on the "Plus" icon to add a new timeline entry:

- Blog entry: Blog is used for topics to be shared with other users on the wiki
- Microblog: Like a blog entry, but without titles. It should be used for a short entry, e.g., a quick announcement.
- Discussion topic: Adds a discussion entry to a particular wiki page.

Interacting with social entities

Every entry in the timeline is called a social entity. Depending on the type of social entity, the following interaction options exist:

• **Comments:** Number of comments related to the entity. Clicking on *Comments* opens all current comments and allows users to add a comment (if user has the necessary permissions).



- Recommend: Number of users that recommended the entity. Uers can add a recommendation by clicking on *Recommend*.
- **Linked articles:** Number of articles linked to this entity Clicking on *Linked articles* shows the list of linked articles.
- **Watch/Unwatched:** Shows if the user is currently watching the entity (the receives notifications when the entity is changed). Clicking on Watch or Unwatch changes the state of watching.
- **Resolved/Unresolved**: The status of the entity. Some entities, like discussions on a question can have a status attached to them, so that other users know if the question is answered.

Blog

Blog is a special page showing an overview of all blog entities available on the wiki. By default, it is listed on the *Main navigation*. You can also access the page directly at Special:Blog. Users can sort and filter the list entries by clicking on the icons above the list.

Learn how to include the blog on any wiki page.

Permissions

From BlueSpice version 3.2.7 the following roles have associated "social" permissions. Earlier versions have no option to limit the creation and editing of blog entries by using the role *commenter*.

Rechte/Rolle	commenter	editor	admin	maintenance- admin	Berechtigung
Create and edit blog entry		x	x	х	social-blog
Comment on blog entry	х	x	x	х	social-blog-comment
Create and edit microblog entry	x	x	x	x	social-microblog
Comment on microblog entry	x	x	x	х	social-microblog- comment
Create discussion entry	x	x	x	х	social-topics
Comment on discussion entry	х	x	x	х	social-topics-comment
Create and edit attachments	х	x	x	х	soical-stash

The comments function for blog, microblog and discussion entries can be deactivated in the LocalSettings-file on the server.

Deactivating the comments feature

The comment function for comments on blog, microblog and discussion entries can be deactivated in the LocalSettings file on the server.



```
$bsgSocialCanHaveChildrenBlacklist = [
     'blog', // disable comments on blog
     'topic', // diable comments on discussion topics
     'microblog' // disable comments on microblogs
];
```

Related info

- Blog
- Discussions and Attachments
- Reference:BlueSpiceSocial
- Technical Reference: BlueSpiceSocial

Technical Reference: BlueSpiceSocial

Technical Reference: BlueSpiceDiscovery

Technical Reference: BlueSpiceConfigManager





Technical Reference: BlueSpiceSocialBlog

Technical Reference: BlueSpiceSocialWikiPage

Manual:Extension/BlueSpiceSocial: Difference between revisions

Browse history interactively VisualWikitext

Revision as of 19:19, 18 March 2022 (view source)

Margit Link-Rodrigue (talk | contribs)

No edit summary

← Older edit

Latest revision as of 10:39, 29 September 2022 (view source)

Margit Link-Rodrigue (talk | contribs)

No edit summary

Tag: Visual edit

Line 19:

The user profile shows the user's basic information (depending on the wiki setup) and the user's profile image.

Below the user info, the user's wiki activities are listed: Comments the user made, actions on pages, and in general the user's activity on the wiki. It also allows other users to leave comments on the user's profile page.[[File:Profile1a-en.png|thumb|User profile|alt=User profile|center|650x650px]]

==Attachments==

Line 19:

The user profile shows the user's basic information (depending on the wiki setup) and the user's profile image.

Below the user info, the user's wiki activities are listed: Comments the user made, actions on pages, and in general the user's activity on the wiki. It also allows other users to leave comments on the user's profile page.[[File:Profile1a-en.png|thumb|User profile|alt=User profile|center|650x650px]]





For every content page on the wiki, BlueSpiceSocial integrates an attachments section. This section shows the files that are related to the particular page. Users can add or remove files to and from this section by clicking on the "..." icon at the bottom of the section. Clicking on this icon links to "Special:Attachments/Page name", which allows managing the files attached to a particular page.

Users can attach files that are already uploaded to the wiki by clicking on the "Plus" button and selecting a file. Or, users can upload new files to be attached by dropping files into the marked area or by clicking the same area to select the files to upload.

This page also shows the history of file attachments for the page.

Page attachments can be disabled in the Page by adding the [[Manual:MagicWords|MagicWord]] "<nowiki>__NOSTASH__</nowiki>" to the page in source editing mode.

[[File:Anhang-en.png|alt=Attachments on a wiki page|center|thumb|650x650px|Attachments on a wiki page]]

==Discussions==

Like page attachments, BlueSpiceSocial integrates a discussion section at the bottom of every wiki page. This section allows users to create comments directly on a wiki page without having to switch to the discussions page. If it is the first entry in a discussion, the discussion page is automatically created at this time.

The discussion section can be disabled **in** the **Page** by adding the [[Manual:MagicWords|MagicWord]] "<nowiki>_NODISCUSSION_</nowiki>" to the page in source editing mode.

==Timeline==

Line 67:

From BlueSpice version 3.2.7 the following roles have associated "social" permissions. Earlier versions have no option to limit the creation and editing of blog entries by using the role "commenter."

{| class="contenttable-blue"

!Rechte/Rolle

!commenter

Line 136:

{{Box Links-en

 $|Topic1{=}[[Manual{:}Extension/BlueSpiceSocialBlog|Blog]]$

|Topic4=[[Manual:Extension/BlueSpiceSocialComments|Socialcomments]

==Discussions==

BlueSpiceSocial integrates a discussion section at the bottom of every wiki page. This section allows users to create comments directly on a wiki page. If it is the first entry in a discussion, the discussion page is automatically created at this time **if this is configured in the [[Manual:Extension**/BlueSpiceConfigManager|Configuration manager]].

The discussion section can be disabled **on** the **page-level** by adding the [[Manual:MagicWords|MagicWord]] "<nowiki>_NODISCUSSION__</nowiki>" to the page in source editing mode.

==Timeline==

Line 55:

From BlueSpice version 3.2.7 the following roles have associated "social" permissions. Earlier versions have no option to limit the creation and editing of blog entries by using the role "commenter."

{| class="contenttable-blue" style=""

!Rechte/Rolle

!commenter

Line 124:

{{Box Links-en

|Topic1 = [[Manual:Extension/BlueSpiceSocialBlog|Blog]]

 $|\mathsf{Topic4} = [[\textbf{Reference}: \textbf{BlueSpiceSocial}]]$

|Topic5=



Reference:BlueSpiceReadConfirmation

Topic5= <mark>[[Manual:Extension/BlueSpiceSocialProfile User Profile]]</mark>	
[Topic2=[[Manual:Extension/BlueSpiceSocialWikiPage Discussions and Attachments]]	Topic2=[[Manual:Extension/BlueSpiceSocialWikiPage and Attachments]]
Topic6= <mark>[[Reference:BlueSpiceSocial]]</mark>	Topic6=
}}	}}



Latest revision as of 10:39, 29 September 2022

BlueSpiceSocial is a set of extensions that add social features around a wiki page. It allows users to quickly communicate on the wiki and to express their opinion on pages.

Contents	
1 Scope	66
2 User profile	
3 Discussions	67
4 Timeline	
4.1 Creating new entries	67
4.2 Interacting with social entities	67
5 Blog	
6 Permissions	
7 Deactivating the comments feature	
8 Related info	69



Scope

BlueSpice Social contains the following functionality:


- User profile: Provides the page User:<username>.
- Attachments: Connects uploaded files to wiki pages.
- Discussions: Enables discussions with comments created on wiki pages. Discussion entries can be marked as "closed".
- Activities: Automatically creates pages in the *SocialEntity* namespace to track page edits and creations.
- Blog: Provides the special page Special:Blog. A blog view can also be embedded into individual wiki pages.
- Microblog: Similar to blog entries, but without a headline.
- **Timeline:** A chronological list of all social entities. The timeline filter can be used for displaying social entities on wiki pages.

User profile

Every user has a profile that is displayed on the page *User:* < *username* >. Users can access their user profile by clicking on *Profile* in the user menu (located in the header bar).

The user profile shows the user's basic information (depending on the wiki setup) and the user's profile image.

Below the user info, the user's wiki activities are listed: Comments the user made, actions on pages, and in general the user's activity on the wiki. It also allows other users to leave comments on the user's profile page.






User profile

Discussions

BlueSpiceSocial integrates a discussion section at the bottom of every wiki page. This section allows users to create comments directly on a wiki page. If it is the first entry in a discussion, the discussion page is automatically created at this time if this is configured in the Configuration manager.

The discussion section can be disabled on the page-level by adding the MagicWord NODISCUSSION to the page in source editing mode.

Timeline



Timeline is a special page that provides an overview of all social conversations on the wiki.

By default, it is listed on the *Main navigation*. You can also access the page directly at Special: Timeline. On this page, users can sort and filter existing social entries or create new entries.

Creating new entries

To create a new entry, click on the "Plus" icon to add a new timeline entry:

- Blog entry: Blog is used for topics to be shared with other users on the wiki
- Microblog: Like a blog entry, but without titles. It should be used for a short entry, e.g., a quick announcement.
- Discussion topic: Adds a discussion entry to a particular wiki page.

Interacting with social entities

Every entry in the timeline is called a social entity. Depending on the type of social entity, the following interaction options exist:

• **Comments:** Number of comments related to the entity. Clicking on *Comments* opens all current comments and allows users to add a comment (if user has the necessary permissions).



- Recommend: Number of users that recommended the entity. Uers can add a recommendation by clicking on *Recommend*.
- **Linked articles:** Number of articles linked to this entity Clicking on *Linked articles* shows the list of linked articles.
- **Watch/Unwatched:** Shows if the user is currently watching the entity (the receives notifications when the entity is changed). Clicking on Watch or Unwatch changes the state of watching.
- **Resolved/Unresolved**: The status of the entity. Some entities, like discussions on a question can have a status attached to them, so that other users know if the question is answered.

Blog

Blog is a special page showing an overview of all blog entities available on the wiki. By default, it is listed on the *Main navigation*. You can also access the page directly at Special:Blog. Users can sort and filter the list entries by clicking on the icons above the list.

Learn how to include the blog on any wiki page.

Permissions

From BlueSpice version 3.2.7 the following roles have associated "social" permissions. Earlier versions have no option to limit the creation and editing of blog entries by using the role *commenter*.

Rechte/Rolle	commenter	editor	admin	maintenance- admin	Berechtigung
Create and edit blog entry		x	x	х	social-blog
Comment on blog entry	х	x	x	х	social-blog-comment
Create and edit microblog entry	x	x	x	x	social-microblog
Comment on microblog entry	x	x	x	х	social-microblog- comment
Create discussion entry	х	x	x	х	social-topics
Comment on discussion entry	х	x	x	х	social-topics-comment
Create and edit attachments	х	x	x	х	soical-stash

The comments function for blog, microblog and discussion entries can be deactivated in the LocalSettings-file on the server.

Deactivating the comments feature

The comment function for comments on blog, microblog and discussion entries can be deactivated in the LocalSettings file on the server.



```
$bsgSocialCanHaveChildrenBlacklist = [
    'blog', // disable comments on blog
    'topic', // diable comments on discussion topics
    'microblog' // disable comments on microblogs
];
```

Related info

- Blog
- Discussions and Attachments
- Reference:BlueSpiceSocial

Manual:Extension/BlueSpiceSocial: Difference between revisions

Browse history interactively VisualWikitext

Revision as of 19:19, 18 March 2022 (view source)

Margit Link-Rodrigue (talk | contribs)

No edit summary

← Older edit

Latest revision as of 10:39, 29 September 2022 (view source)

Margit Link-Rodrigue (talk | contribs)

No edit summary

Tag: Visual edit

Line 19:

The user profile shows the user's basic information (depending on the wiki setup) and the user's profile image.

Below the user info, the user's wiki activities are listed: Comments the user made, actions on pages, and in general the user's activity on the wiki. It also allows other users to leave comments on the user's profile page.[[File:Profile1a-en.png|thumb|User profile|alt=User profile|center|650x650px]]

==Attachments==

For every content page on the wiki, BlueSpiceSocial integrates an attachments section. This section shows the files that are related to the particular page. Users can add or remove files to and from this section by clicking on the "..." icon at the bottom of the section. Clicking on this icon links to "Special:Attachments/Page_name", which allows managing the files attached to a particular page.

Line 19:

The user profile shows the user's basic information (depending on the wiki setup) and the user's profile image.

Below the user info, the user's wiki activities are listed: Comments the user made, actions on pages, and in general the user's activity on the wiki. It also allows other users to leave comments on the user's profile page.[[File:Profile1a-en.png|thumb|User profile|alt=User profile|center|650x650px]]





Users can attach files that are already uploaded to the wiki by clicking on the "Plus" button and selecting a file. Or, users can upload new files to be attached by dropping files into the marked area or by clicking the same area to select the files to upload.

This page also shows the history of file attachments for the page.

Page attachments can be disabled in the Page by adding the [[Manual:MagicWords|MagicWord]] "<nowiki>__NOSTASH__</nowiki>" to the page in source editing mode.

[[File:Anhang-en.png|alt=Attachments on a wiki page|center|thumb|650x650px|Attachments on a wiki page]]

==Discussions==

Like page attachments, BlueSpiceSocial integrates a discussion section at the bottom of every wiki page. This section allows users to create comments directly on a wiki page without having to switch to the discussions page. If it is the first entry in a discussion, the discussion page is automatically created at this time.

The discussion section can be disabled **in** the **Page** by adding the [[Manual:MagicWords|MagicWord]] "<nowiki>_NODISCUSSION__</nowiki>" to the page in source editing mode.

==Timeline==

Line 67:

From BlueSpice version 3.2.7 the following roles have associated "social" permissions. Earlier versions have no option to limit the creation and editing of blog entries by using the role "commenter."

{| class="contenttable-blue"

!Rechte/Rolle

!commenter

Line 136:

{{Box Links-en

 $|Topic1 = \hbox{\tt [[Manual:Extension/BlueSpiceSocialBlog|Blog]]}$

|Topic4=[[Manual:Extension/BlueSpiceSocialComments|Social comments]]

|Topic5=[[Manual:Extension/BlueSpiceSocialProfile|User | Profile]

|Topic2=[[Manual:Extension/BlueSpiceSocialWikiPage|Discussions and Attachments1]

|Topic6=[[Reference:BlueSpiceSocial]]

}}

==Discussions==

BlueSpiceSocial integrates a discussion section at the bottom of every wiki page. This section allows users to create comments directly on a wiki page. If it is the first entry in a discussion, the discussion page is automatically created at this time **if this is configured in the [[Manual:Extension**/BlueSpiceConfigManager|Configuration manager]].

The discussion section can be disabled **on** the **page-level** by adding the [[Manual:MagicWords|MagicWord]]
"<nowiki>_NODISCUSSION__</nowiki>" to the page in source editing mode.

==Timeline==

Line 55:

From BlueSpice version 3.2.7 the following roles have associated "social" permissions. Earlier versions have no option to limit the creation and editing of blog entries by using the role "commenter."

{| class="contenttable-blue" style=""

!Rechte/Rolle

!commenter

Line 124:

{{Box Links-en

 $|Topic1 = \hbox{\tt [[Manual:Extension/BlueSpiceSocialBlog|Blog]]}$

 $|\mathsf{Topic4}{=}[[\textbf{Reference}{:}\textbf{BlueSpiceSocial}]]$

|Topic5=

 $\label{lem:condition} $$ [Topic2 = [[Manual: Extension/BlueSpiceSocialWikiPage|Discussions and Attachments]] $$$

|Topic6=

}}





Latest revision as of 10:39, 29 September 2022

BlueSpiceSocial is a set of extensions that add social features around a wiki page. It allows users to quickly communicate on the wiki and to express their opinion on pages.

Contents	
1 Scope	73
2 User profile	73
3 Discussions	
4 Timeline	
4.1 Creating new entries	
4.2 Interacting with social entities	74
5 Blog	75
6 Permissions	75
7 Deactivating the comments feature	75
8 Related info	76



Scope

BlueSpice Social contains the following functionality:


- **User profile:** Provides the page *User:<username>.*
- Attachments: Connects uploaded files to wiki pages.
- Discussions: Enables discussions with comments created on wiki pages. Discussion entries can be marked as "closed".
- Activities: Automatically creates pages in the *SocialEntity* namespace to track page edits and creations.
- Blog: Provides the special page Special:Blog. A blog view can also be embedded into individual wiki pages.
- Microblog: Similar to blog entries, but without a headline.
- **Timeline:** A chronological list of all social entities. The timeline filter can be used for displaying social entities on wiki pages.

User profile

Every user has a profile that is displayed on the page *User:* < *username* >. Users can access their user profile by clicking on *Profile* in the user menu (located in the header bar).

The user profile shows the user's basic information (depending on the wiki setup) and the user's profile image.

Below the user info, the user's wiki activities are listed: Comments the user made, actions on pages, and in general the user's activity on the wiki. It also allows other users to leave comments on the user's profile page.






User profile

Discussions

BlueSpiceSocial integrates a discussion section at the bottom of every wiki page. This section allows users to create comments directly on a wiki page. If it is the first entry in a discussion, the discussion page is automatically created at this time if this is configured in the Configuration manager.

The discussion section can be disabled on the page-level by adding the MagicWord NODISCUSSION to the page in source editing mode.

Timeline



Timeline is a special page that provides an overview of all social conversations on the wiki.

By default, it is listed on the *Main navigation*. You can also access the page directly at Special: Timeline. On this page, users can sort and filter existing social entries or create new entries.

Creating new entries

To create a new entry, click on the "Plus" icon to add a new timeline entry:

- Blog entry: Blog is used for topics to be shared with other users on the wiki
- Microblog: Like a blog entry, but without titles. It should be used for a short entry, e.g., a quick announcement.
- Discussion topic: Adds a discussion entry to a particular wiki page.

Interacting with social entities

Every entry in the timeline is called a social entity. Depending on the type of social entity, the following interaction options exist:

• **Comments:** Number of comments related to the entity. Clicking on *Comments* opens all current comments and allows users to add a comment (if user has the necessary permissions).



- Recommend: Number of users that recommended the entity. Uers can add a recommendation by clicking on *Recommend*.
- **Linked articles:** Number of articles linked to this entity Clicking on *Linked articles* shows the list of linked articles.
- **Watch/Unwatched:** Shows if the user is currently watching the entity (the receives notifications when the entity is changed). Clicking on Watch or Unwatch changes the state of watching.
- **Resolved/Unresolved**: The status of the entity. Some entities, like discussions on a question can have a status attached to them, so that other users know if the question is answered.

Blog

Blog is a special page showing an overview of all blog entities available on the wiki. By default, it is listed on the *Main navigation*. You can also access the page directly at Special:Blog. Users can sort and filter the list entries by clicking on the icons above the list.

Learn how to include the blog on any wiki page.

Permissions

From BlueSpice version 3.2.7 the following roles have associated "social" permissions. Earlier versions have no option to limit the creation and editing of blog entries by using the role *commenter*.

Rechte/Rolle	commenter	editor	admin	maintenance- admin	Berechtigung
Create and edit blog entry		x	x	х	social-blog
Comment on blog entry	х	x	x	х	social-blog-comment
Create and edit microblog entry	x	x	x	x	social-microblog
Comment on microblog entry	x	x	x	х	social-microblog- comment
Create discussion entry	х	x	x	х	social-topics
Comment on discussion entry	х	x	x	х	social-topics-comment
Create and edit attachments	х	x	x	х	soical-stash

The comments function for blog, microblog and discussion entries can be deactivated in the LocalSettings-file on the server.

Deactivating the comments feature

The comment function for comments on blog, microblog and discussion entries can be deactivated in the LocalSettings file on the server.



```
$bsgSocialCanHaveChildrenBlacklist = [
    'blog', // disable comments on blog
    'topic', // diable comments on discussion topics
    'microblog' // disable comments on microblogs
];
```

Related info

- Blog
- Discussions and Attachments
- Reference:BlueSpiceSocial
- Technical Reference: BlueSpiceSocial

Technical Reference: BlueSpiceSocial